
# WYOMING ACCREDITED VETERINARIAN'S HANDBOOK







Commit to your health.



## **NOTICE**

Every effort was made to provide you accurate and up to date information, including contact information. However, often names, phone numbers, policies and procedures can change. When important changes do take place, the current information can be acquired on the USDA-APHIS-Veterinary Services website:

http://www.aphis.usda.gov/animal\_health/index.shtml

And the Wyoming Livestock Board web site:

http://wlsb.state.wy.us

Please check frequently for any updates.

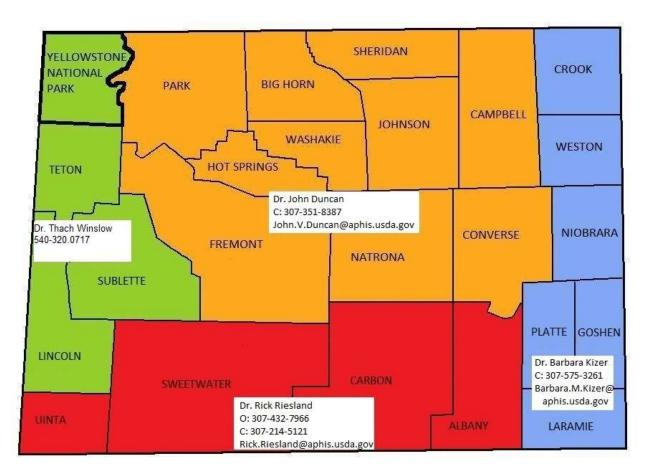
## TABLE OF CONTENTS

ONTACT LIST	4
/IAP OF VMO AREAS	6
RAND INSPECTION AREA CONTACTS	7
ABORATORY CONTACT INFORMATION	8
IATIONAL VETERINARY ACCREDITATION PROGRAM	9
CCREDITATION COMPLIANCE REGULATIONS	9
/SPS AND WY ACCREDITATION REQUIREMENTS	10
UPPLIES AVAILABLE FROM USDA-APHIS-VS AND STATE LIVESTOCK BOARD	
REPORTABLE DISEASES	
Vyoming CVI & Tag Record Forms	17
DEMYSTIFYING PET INTERNATIONAL HEALTH CERTIFICATES	
XPORT USER FEES	
UBERCULOSIS TESTING	
UBERCULOSIS TEST FORM (VS 6-22) COMPLETION	22
UBERCULOSIS ACCREDITATION USDA UNIFORM METHODS & RULES	
BRUCELLOSIS TESTING INFORMATION	
BRUCELLOSIS TEST RECORD (VS FORM 4-33)	
COMPLETING BRUCELLOSIS TEST RECORDS	
BRUCELLOSIS VACCINATION INFORMATION	
BRUCELLOSIS VACCINATION RECORD (VS FORM 4-24)	
COMPLETING BRUCELLOSIS VACCINATION RECORDS	
BRUCELLOSIS IN THE GREATER YELLOWSTONE AREA (GYA)	
VYOMING DESIGNATED SURVEILLANCE AREA	
VYOMING DSA MAP	36
BRUCELLOSIS USDA UNIFORM METHODS & RULES	
/S FORM 10-11 (EQUINE INFECTIOUS ANEMIA)	
COMPLETING EQUINE INFECTIOUS ANEMIA TEST RECORDS	
CRAPIE INFORMATION AND TAGS	
ATTLE BREED CODES	43
TATE CODE NUMBERS (USDA)	
NTERSTATE LIVESTOCK MOVEMENT REQUIREMENTS – STATE OF DESTINATION CONTACT INFORMATION	
PLAGUE IN WYOMING	48
ABIES IN WYOMING & REIMBURSEMENT FOR SHIPPING	-
RESERVE VETERINARY COORDINATOR PROGRAM	
VYOMING COUNTY VETERINARIANS	
IAHERC	56

	CONTACT LIST
USDA-APHIS-Veterinary Services	5353 Yellowstone Road, Room 209
Wyoming Area Office (VS-WY)	Cheyenne, WY 82009
	(307) 432-7960
	Fax: (307) 772-2592
	Michael.g.mcdole@aphis.usda.gov
	http://www.aphis.usda.gov/animal_health
Wyoming Livestock Board (WLSB)	1934 Wyott Road
State Veterinarian	Cheyenne, WY 82002
	(307) 777-7515
	Fax: (307) 777-6561
	Riverton (307)857-4140
	jlogan1@state.wy.us
	http://wlsb.state.wy.us/
Wyoming State Veterinary Laboratory	Main phone: (307) 742-6638
(WSVL)	Fax: (307) 721-2051
	Becky Wills: (307) 766-9924, ext. 7
	raw@uwyo.edu
	http://www.uwyo.edu/wyovet/
Wyoming Department of Health (WDH)	6101 Yellowstone Road
State Public Health Veterinarian	Cheyenne, WY 82002
	(307) 777-5825
	Fax: (307) 777-7439
	karl.musgrave@health.wyo.gov
	http://www.health.wyo.gov/default.aspx
Wyoming Board of Veterinary Medicine	1800 Carey Ave., 4 <sup>th</sup> Floor
	Cheyenne, WY 82002
	(307) 777-3507
	Fax: (307) 777-3508
	jreid@wyo.gov
	http://plboards.state.wy.us/vetboard/index.asp
USDA – Food Safety Inspection Service	Butler Square West, Suite 989-C
(FSIS)	100 N. 6 <sup>th</sup> Street
District 20 – MN, MT, ND, SD, WY	Minneapolis, MN 55403
	(612) 659-7056
	Fax: (612) 370-2411
	24-Hour Emergency: 1-800-843-1974
	http://www.fsis.usda.gov
Wyoming Game and Fish	5400 Bishop Boulevard
	Cheyenne, WY 82006
	(307) 777-4600
	http://wgfd.wyo.gov/web2011/home.aspx
USDA-APHIS-Wildlife Services	Wyoming Wildlife Services State Director

	6731 W. Coal Road
	Casper, WY 82604
	(307)-261-5336
	http://www.aphis.usda.gov/wildlife_damage/index.shtml
SDA-APHIS-Animal Care	2150 Centre Ave.
Western Region	Building B, Mailstop 3W11
western Region	Fort Collins, CO 80526
	(970) 494-7478
	Fax: (970) 494-7461
	acwest@aphis.usda.gov
	http://www.aphis.usda.gov/animal_welfare
EPA	80C-EISC
Region 8- CO, MT, ND, SD, UT, WY	1595 Wynkoop St
	Denver, CO 80202-1129
	(303) 312-6312
	1-800-227-8917
Wyoming Department of Health Hotlines	WY DOH Emergency Notification Line:
	1-888-996-9104
	Poison Center: 1-800-222-1222
Wyoming Department of Environmental	122 West 25th St, Herschler Building
Quality	Cheyenne, WY 82002
	(307) 777-7937
	kguill@wyo.gov
Wyoming Department of Agriculture	2219 Carey Avenue
	Cheyenne, WY 82001
	(307) 777-7321
	wda1@state.wy.us
	http://wyagric.state.wy.us/
FBI (Agroterrorism)	1912 Capitol Ave
Local field office	Cheyenne, WY 82001
	(307) 632-6224
US Department of Health and Human	http://www.accessdata.fda.gov/scripts/animaldrugsatfda/
Services	
Food & Drug Administration	

### WYOMING VETERINARY MEDICAL OFFICERS – SECTION MAP



Dr. John Duncan 307.351.8387

Dr. Barbara Kizer 307.575.3261 Dr. Thach Winslow (thach.winslow@wyo.gov) 540.320.0717

Dr. Rick Riesland 307.214.5121

### LIVESTOCK BRAND INSPECTION

District	Counties	Supervisor	Contact Number
1	Lincoln, Sublette, Teton, Uinta, part of	Gary Zakotnik	(307) 273-9481
	Sweetwater		
2	Goshen, Platte, Niobrara	Joe Hunter	(307) 532-4510 or (307)
			532-5819 (Torrington
			Livestock Auction)
3	Big Horn, Fremont, Hot Springs, Park, Washakie	Frank Barrett	(307) 754-3102
4	Albany, Carbon, Laramie, part of Sweetwater	Ronald McDonald	(307) 547-3489
5	Converse, Johnson, Natrona, Sheridan	Dale Armstrong	(307) 436-2909
6	Campbell, Crook, Weston	Jack Streeter	(307) 682-4193

Wyoming Livestock Board Brand Unit <a href="http://wisb.state.wy.us/brands.htm">http://wisb.state.wy.us/brands.htm</a>

## LABORATORY CONTACT INFORMATION

For specific information on samples required, samples accepted and special handling and mailing instructions, please contact the laboratory directly. For more information on National Animal Health Laboratories: <u>http://www.aphis.usda.gov/animal\_health/nahln/downloads/all\_nahln\_lab\_list.pdf</u>

National Veterinary Services Laboratory (NVSL)

USDA-APHIS-VS-NVSL 1920 Dayton Avenue Ames, IA 50010 Phone: (515) 337-7212 and (515) 663-7551 Fax: (515) 337-7569 NVSL\_Concerns@aphis.usda.gov http://www.aphis.usda.gov/animal\_health/lab\_info\_services/about\_nvsl.shtml

#### USDA-APHIS-VS-NVSL, Foreign Animal Disease Diagnostic Laboratory (FADDL)

USDA-APHIS-VS-NVSL-FADDL 40550 Route 25 Orient Point, NY 11957 Phone: (631) 323-3063 Fax: (631) 323-3366 william.r.white@aphis.usda.gov

#### Wyoming State Veterinary Lab

1174 Snowy Range Road Laramie, WY 82070 Phone: (307) 742-6638 Fax: (307) 721-2051 http://wyovet.uwyo.edu

## NATIONAL VETERINARY ACCREDITATION PROGRAM

The National Veterinary Accreditation Program (NVAP) has many varied facets. Therefore, we deemed it more appropriate to provide links to common parts of the program. As always, you may contact the APHIS, VS Wyoming Area Office at (307)432-7960 for questions or problems.

NVAP Home Page
http://www.aphis.usda.gov/animal_health/vet_accreditation/
NVAP Reference Guide (provides detailed Summary of Accreditation standards and guidance)
http://www.aphis.usda.gov/animal_health/vet_accreditation/downloads/nvap_ref_guide.pdf
NVAP Training Modules
http://www.aphis.usda.gov/animal_health/vet_accreditation/training_modules.shtml
NVAP Fact Sheet
http://www.aphis.usda.gov/publications/animal_health/2011/fs_vet_accrediation_update.pdf
Accreditation Renewal
http://www.aphis.usda.gov/animal_health/vet_accreditation/renewal.shtml
NVAP CFR
http://www.aphis.usda.gov/animal_health/vet_accreditation/downloads/CFR_Parts_160-161-162.pdf
NVAP Frequently Asked Questions
http://www.aphis.usda.gov/animal_health/vet_accreditation/faq.shtml

## ACCREDITATION COMPLIANCE REGULATIONS

#### What happens when a veterinarian breaks the Accreditation Agreement?

Most of the time when an error has been made, a VMO is asked to talk to the veterinarian. At the time of that visit, the two will determine what happened and how best to avoid the error in the future. The VMO is required to write a report to the AVIC concerning the meeting and what was decided in order to avoid the situation in the future. Once the AVID receives the report, it is reviewed and a file is made. Alternatively, the AVIC may send a letter of instruction or warning, depending on the nature of the error, these letters are also placed in the veterinarian's file If the same mistake is made again, repeatedly, or if several other problems arise concerning this veterinarian's accreditation, or if the AVIC has reason to believe that fraud or other serious violation has occurred, the AVIC can request that an Investigator for APHIS visit the veterinarian to determine if there is sufficient evidence available to call the veterinarian in for an informal or formal conference.

#### What will occur at the conference?

At the time of the conference, the following individuals will be present:

- 1. APHIS Compliance Officer
- 2. AVIC
- 3. State Veterinarian or a representative from that office
- 4. Representative of the State Board of Veterinary Examiners (Licensing Board)

The veterinarian in question will be given an opportunity to explain exactly what had occurred and the group will determine if there is cause for further action, i.e. a formal hearing or further legal action.

#### Further action may include:

- 1. Loss of accreditation
- 2. Loss of license to practice veterinary medicine
- 3. Fines, up to \$1000 per count
- 4. In extreme cases, a jail term

## VSPS (VETERINARY SERVICES PROCESS STREAMLINING)

As an accredited veterinarian you can use the United States Department of Agriculture (USDA), Veterinary Services Process Streamlining (VSPS) to submit an on-line application for your renewal in the NVAP and to utilize their free system to create electronic certificates of veterinary inspection (eCVI) or on-line Coggins forms which will allow you to attach color photos to your VS 10-11.

Access to the NVAP module only requires a level one eAuthentication while access to creating eCVI or the online Coggins forms requires level two accesses.

To learn more about the Interstate Module follow this URL: <u>http://www.aphis.usda.gov/animal\_health/vet\_accreditation/downloads/interstate\_handout.pdf</u>

To learn more about creating an account to apply for renewal on-line follow this URL: <u>http://www.aphis.usda.gov/animal\_health/vet\_accreditation/downloads/renewal\_online\_process.pdf</u>

The best source of information is:

http://www.aphis.usda.gov/animal\_health/vet\_accreditation/

## ADDITIONAL VETERINARY CERTIFICATION REQUIRED FOR WYOMING DISEASES

In addition to state/federal accreditation, please be advised that accredited veterinarians must be certified by the WLSB for the following disease programs prior to performing official testing for these surveillance diseases within Wyoming:

- 1. Bovine Trichomoniasis testing
- 2. Contagious Equine Metritis (CEM) testing, diagnosis and treatment
- 3. Tuberculosis testing presentation with this accreditation orientation.

Please contact the Wyoming Livestock Board for further information regarding certification sessions.

## SUPPLIES AVAILABLE FROM USDA-APHIS-VS AND STATE LIVESTOCK

		BOAI	RD
Tags	Veterinarians Or Producers	Agency to Contact	Contact Information
Cattle Brucellosis Vaccination tag, metal, orange (ship from manufacturer or NLSC warehouse)	Accredited Veterinarians (category 2 only)	USDA/APHIS	307-432-7960
RFID Brucellosis Vaccination Tags	Veterinarians	Wyoming Livestock Board	Animal Health Unit 307-777-7515
Cattle Brucellosis "Reactor" tag, metal, red (ship from manufacturer or NLSC warehouse)	Accredited Veterinarians (category 2 only) <u>With APHIS</u> <u>AVIC approval</u> <u>only</u>	USDA/APHIS	307-432-7960
Cattle ID tag, metal, silver (ship from manufacturer or NLSC warehouse)	Accredited Veterinarians (category 2 only)	USDA/APHIS	307-432-7960
Sheep/Goat "Scrapie" ID tag, metal or plastic, white (ship from manufacturer or NLSC warehouse)	Producer's Accredited Veterinarians (category 2 only)	USDA/APHIS	307-432-7960
Trichomoniasis Tags	Veterinarians	Wyoming Livestock Board	Animal Health Unit 307-777-7515
Wyoming Green ID tags	Producers	Wyoming Livestock Board	Animal Health Unit 307-777-7515
<b>Cattle Backtag</b> (ship from manufacturer or NLSC warehouse)	Livestock Markets	USDA/APHIS	307-432-7960
<b>Swine Backtag</b> (ship from manufacturer or NLSC warehouse)	Large operation swine producers and Livestock Markets	USDA/APHIS	307-432-7960
Horse Backtag (ship from manufacturer or NLSC warehouse)	Accredited Veterinarians (category 2 only)	USDA/APHIS	307-432-7960
Swine ID tag, metal, silver (ship from manufacturer or NLSC warehouse)	Accredited Veterinarians (category 2 only)	USDA/APHIS	307-432-7960
Cattle ID tag, plastic, RFID (ship from APHIS LIMITED SUPPLY)	Accredited Veterinarians (category 2 only)	USDA/APHIS	307-432-7960

Forms	Veterinarians Or Producers	Agency to Contact	Contact Information
Certificate of Veterinary Health Inspection	Veterinarians	Wyoming Livestock Board	Animal Health 307-777-7515
VS Form 17-140, US Origin Health Certificate (Large Animal) (continuation form available)	Accredited Veterinarians (category 2 only)	USDA/APHIS	307-432-7960
VS Form 17-145, US Origin Health Certificate (for export of horses to Canada)	Accredited Veterinarians (category 2 only)	USDA/APHIS	307-432-7960
National Poultry Improvement Plan Forms (NPIP) 9-2 Form: Flock Selecting and Testing 9-3 Form: Report of sales of eggs and hatching chicks	Producers And Veterinarians	Wyoming Livestock Board	Doug Leinart 307-777-7515
VS Form 1-27, Permit for Movement of Restricted Animals (continuation form available)	Accredited Veterinarians (category 2 only)	USDA/APHIS	307-432-7960
VS Form 4-24, Brucellosis Vaccination Record	Accredited Veterinarians (category 2 only)	USDA/AHIS	307-432-7960
VS Form 4-26, Brucellosis Vaccination Record	Accredited Veterinarians (category 2 only)	USDA/APHIS	307-432-7960
VS Form 4-33, Brucellosis Test Record (continuation form available)	Accredited Veterinarians (category 2 only)	USDA/APHIS	307-432-7960

Forms Continued	Veterinarians Or Producers	Agency to Contact	Contact Information
VS Form 4-54, Brucellosis Market Cattle Testing Program Record	Livestock Markets	USDA/APHIS	307-432-7960
VS Form 5-22, Scrapie Flock Certification Program Application	Producers	USDA/APHIS	307-432-7960
VS Form 5-29, Scrapie Test Record	Accredited Veterinarians (category 2 only)	USDA/APHIS	307-432-7960
VS Form 6-22, TB Test Record (continuation form available)	Accredited Veterinarians (category 2 only)	USDA/APHIS	307-432-7960
Trichomoniasis Test Record	Veterinarians	Wyoming Livestock Board	Animal Health Unit 307-777-7515
Official Identification Tag Forms	Veterinarians	Wyoming Livestock Board	Animal Health Unit 307-777-7515
VS form 10-9, Anaplasmosis Complement- Fixation Test Record	Accredited Veterinarians (category 2 only)	USDA/APHIS	307-432-7960
VS Form 10-11, EIA Lab Test	Accredited Veterinarians (category 2 only)	USDA/APHIS	307-432-7960
Livestock Sale Forms	Producers	Wyoming Livestock Board	Doug Leinart 307-777-7515
Livestock Market Sale Forms	Livestock Markets	Wyoming Livestock Board	Doug Leinart 307-777-7515
Livestock Dealer Registration Forms	Livestock Dealers	Wyoming Livestock Board	Doug Leinart 307-777-7515

Other items available from APHIS	Veterinarians Or Producers	Agency to Contact	Contact Information
V-Shield Tattoo Digit	Accredited Veterinarians (category 2 only)	USDA/APHIS	307-432-7960
Tuberculin	Accredited Veterinarians (category 2 only)	USDA/APHIS	307-432-7960
APHIS Trailer Seals	Accredited Veterinarians (category 2 only) <u>With APHIS AVIC</u> <u>approval only</u>	USDA/APHIS	307-432-7960

#### <u>TAGS</u>

Official USDA animal identification, calfhood vaccination and reactor tags for cattle or bison are accountable property. Individuals receiving these eartags are responsible for their security and proper use. Any loss, theft, accidental or deliberate misuse must be reported immediately to the Area Veterinarian in Charge. In addition, official identification is not to be left on any farm, ranch, dairy or other residence for use by non-accredited individuals.

Each accredited veterinarian in a shared practice must have their own eartags ordered for them. The transfer of any assigned tags to another accredited veterinarian must be reported immediately to the VS-WY Area Office (identifying tag numbers and date transferred).

#### <u>SEALS</u>

USDA Official Seals must be applied and removed by an APHIS representative, State representative, accredited veterinarian, or an individual authorized for this purpose by an APHIS representative. An accredited veterinarian who has need of USDA Official Seals should contact the AVIC. A record must be kept of when, where and for whom each seal is used.

## **REPORTABLE DISEASES**

Disease	Other Name	Reportable to
African Horse Sickness		APHIS
African Swine Fever		APHIS
Anaplasmosis	Yellow Face	WLSB
Anthrax		WLSB
Avian Chlamydiosis	Psittacosis	WLSB, WDH
Avian Influenza High Pathogenic		APHIS
Avian Influenza Low Pathogenic		APHIS
Babesiosis	Babesia	APHIS, WLSB
Bluetongue		WLSB
Bovine Spongiform Encephalopathy	BSE, Mad Cow Disease	APHIS, WLSB
Brucella abortus	Brucellosis	APHIS/WLSB
Brucella canis	Dog Brucellosis	WLSB
Brucella melitensis		APHIS, WLSB
Brucella suis	Pig Brucellosis	APHIS, WLSB
Campylobacteriosis		WLSB, WDH
Classical Swine Fever	Hog Cholera	APHIS
Contagious Bovine Pleuropneumonia		APHIS
Contagious Caprine Pleuropneumonia		APHIS
Contagious Ecthyma	Orf (Soremouth)	WLSB
Contagious Equine Metritis	CEM	APHIS, WLSB
Cysticercosis	Tapeworm infection	WLSB, WDH
Dermatophilosis	Dermatophilus infection	WLSB, WDH
Dermatophytosis	Ringworm	WLSB, WDH
Dourine		APHIS
Echinococcosis	Hydatid Disease	WLSB, WDH
Equine Herpes Virus	EHV1, Rhinopneumonitis	WLSB
Equine Infectious Anemia	EIA	APHIS, WLSB
Equine Viral Arteritis	EVA	WLSB
Foot and Mouth Disease		APHIS
Foot Rot, Virulent (ovine)		WLSB
Fowl Cholera		APHIS, WLSB
Giardiasis	Giardiosis	WLSB, WDH
Glanders	Farcy	APHIS
Heartwater		APHIS
Histoplasmosis	Histo	WLSB, WDH
Leishmaniasis		APHIS, WLSB, WDH
Leptospirosis	Lepto	WLSB
Listeriosis		WLSB, WDH
Lumpy Skin Disease		APHIS
Lyme's Disease		WLSB, WDH
Malignant Catarrhal Fever	MCF	APHIS, WLSB
Marek's Disease		APHIS

Disease	Other Name	Reportable to
Myxomatosis		APHIS, WLSB
Nairobi Sheep Disease		APHIS
(Exotic) Newcastle's Disease	END	APHIS
Paratuberculosis	Johne's Disease	APHIS, WLSB
Peste Des Petits Ruminants	PPR	APHIS
Plague		WLSB, WDH
Pseudorabies		APHIS
Q Fever		WLSB, WDH
Rabbit Calicivirus		APHIS
Rabies		WLSB/WDH
Rift Valley Fever		APHIS
Rinderpest		APHIS
Rocky Mountain Spotted Fever		WLSB, WDH
Salmonella Infection	Salmonellosis	WLSB, WDH
Scabies	Sarcoptic Mange	APHIS, WLSB
Scrapie		APHIS, WLSB
Screwworm	New and Old World	APHIS
Sheep Pox/Goat Pox		APHIS
Surra		APHIS
Swine Vesicular Disease		APHIS
Theileriasis	Piroplasmosis	APHIS
Toxoplasmosis		WLSB, WDH
Transmissible Spongiform	TSE	APHIS, WLSB
Encephalopathy		
Trichinellosis	Trichinosis	WLSB, WDH
Trichomoniasis	Trich	WLSB
Trypanosomiasis		APHIS
Tuberculosis		APHIS, WLSB
Tularemia		WLSB, WDH
Vesicular Stomatitis		APHIS, WLSB
West Nile Virus		WLSB, WDH

## National Animal Health Reporting System

http://www.aphis.usda.gov/animal\_health/nahrs/ Wyoming Livestock Board Reportable Disease List http://soswy.state.wy.us/Rules/RULES/6379.pdf

	F08 0	Contact State of Destination to FOR FOREION SHIPMENTS Outs	estination ENTS(Out	for Novement	Requirements and the of Leasting Unit	Contact State of Destination for Novement Requirements and Certificate Validity FOR FOREOUN SHEVIEWITS (Cultate United States or Leaving United States) USE FEDERAL FORM	FORM		No. 83-12345
BRAND INSPECTION FORM			ISSUE DATE:	ATE:		INSPECTION DATE:			
NUME CONSIGNOR (Contact Person at Origin)	NAME		CON	SIGNEE (Con	CONSIGNEE (Contact Person at Desitnation)	esitnation)	NAME	CA	CARRIER (Transporter)
PHYSICAL ADORESS	PHYSI	PHYSICAL ADDRESS					PHVBCA	PHYSICAL ADORESS	
CITY, STATE, ZIP, COUNTY PHONE	CITY, S	CITY, STATE, ZIP, COUNTY	NTY	PHONE	'n		CITY, STATE, ZP	VLE ZP	PHONE
ORIGIN OF ANNALS in serve as above PREMSES ID#	DESTI	DESTINATION OF AMMALS is same as above	MLS D SI	me as above	PREMISES ID#		TEST RE Identified	ECORDS + Are legible co 5 and animals that are not to No. Record #	TEST FECOFIDS - Are leading copies of official charts (with individual animats identified and animats that are not shipped lined but) attached to all copies? In Yes In No. Record #
in ber in Shipmont He # Doiny Catle # D Sheep #	Purpose(s) of Movement (deck all but movy) C Interstate C Intrastate C Breeding C Grazing C Rodeo C S	of Movement (check all the Interstate II Intrastate	(check slithet supply) I Intrastate II Radeo II Sale	C Show	CARRIER a Truck a a Rail a	CARPIER a Thuck or Trail or Car or Meil a Rail or Boat or Air a Chever france id	Ì	Flock/Hend Free For. a TB to Brut: a PRV a Johne's to Scrapie	Current State/Area Status Tuberculosis: o Free o Ava. o M Brucellosis: o Free o Class A
D Poulty # D Other (specify) # D		0 7	ing II Ra	CP DPet	O Anser libering	theony		NPIP is Other (specify) Hendfriock #	
VETERINARY CERTIFICATION STATEMENTS									
DIFFICIAL/FEDERAL EAR TAG #	SE IED	EX			IMPORT R Contact St	IMPORT REQUIRED TESTS AND RESULTS Contact State of Destination for Requirements	D RESUL'	* G	TEMPERATURE (Frequired) VACCINATION AND/OR TREATMENT
OR OTHER PERMANENT IDENTIFICATION		si	Bruc. Status	Date	Test	Accession #	Results	Lab	Please set Date, Product, and Reason for Vaccination/Treasment
2							Π		
<u>a</u>		t		1			T		
5									
9									
8									
9									
							ſ		1
OWNERPAGENT STATEMENT "The azimula in this shipment are those centred to and itsized on this conflictute."	VETER untiqued	INARY CERTIFIC under consumption of the task of destination and the	CATION- sensitional	rady, a analoss exempts for a	/ETERINARY CERTIFICATION- number and constant wave wave and the stoke of antigeous and/or constances waves wave in wave notes). The successions waves and or resulted and the title of antimatics exclusions interated requirements. We have summerly a make or resulted.	VETER/NARY CERTIFICATION- i unity, a processive devices that the doce securited takes to be too tripecturity we writted two bend thing bend strong sign of ideal so contegors and/or communicate docessic young when makely the excitation area marked and the contrasts. In the security workings, the annual ideal contrastive docessic works and an explored the contrast of the too or contrasts. In the security or and an explored the according to a refer to a contrast of the contrast of the too of activities workshow and active to a contrast of the contrast of the contrast of the contrast of the activities and the contrast of the contrast of the contrast. In the security we are actively the advected of the contrast of	spectrality ere i	eating they arend stoney sign scoolings, the unional interiori	Incertical OFFICIAL OFFICE USE ONLY
sections i true	SIGN	SIGNATURE					DATE		
CAR.	PRINT NAME	NAME				PHONE			
OFFICIAL USE ONLY The Veletrarian securing this certificate is accredited and has been authorized to	1.000	ADDRESS		m.					
constraints of the second second second second second second	A STATE OF	このでき 一部を行っていたい	Í		ALC: NO POINT OF ALL OF	and a little statements			

## Wyoming Livestock Board

1934 Wyott Drive, Cheyenne, Wyoming 82002-0051 Phone: (307) 777-7515 ■ Fax: (307) 777-6561 ■ Web Site: <u>http://wlsb.state.wy.us</u>



#### This form to be used when applying official identification tags. USDA/APHIS Silver Brite ID tags, 840 series RFID tags, Scrapie tags, or Green Wyoming ID tags in bovine, sheep or goats.

Last Name	First N	ame	Initial	
Address				
City	State	Zip	County	

Ear Tag Number(s)		Species		Total Number of Animals Tagged
	Bovine	Ovine	Caprine	Total Namber of Inanais Taggea

I certify that I have personally examined the animal(s) noted hereon, and have tagged them with the silver USDA tag as shown.

I certify that I have issued green ear tags noted hereon to owner to tag bovine.

I certify that I have issued small silver ear tags noted heron to owner to tag sheep.

I certify that I have issued Orange 840 RFID Brucellosis Vaccination Tags to Accredited Veterinarian.

If dispersed, to whom? (Note: DO NOT DISPERSE THE LARGE USDA SILVER TAGS TO CLIENTS)

Name

Address

Signature of Veterinarian	Vet License #	Date							
Owner/Witness/WLSB Representative		Date							
Form to be submitted within seven (7) business days after completion to: Wyoming Livestock Board									

## DEMYSTIFYING PET INTERNATIONAL HEALTH CERTIFICATES

By Dr. Deb Dufficy, Area Epidemiologist, USDA-APHIS-VS

A client walks into your clinic inquiring about requirements for obtaining a health certificate to Japan (or England, Germany, Canada, etc.) for her dog. What do you do? First of all don't panic. Here are some tools to help you through this seemingly indecipherable black hole.

Step 1:

#### Assure the client that you are qualified to write the health certificate.

- a) Become an accredited veterinarian in Wyoming. A veterinarian must be accredited in each state in which he or she intends to write interstate or international health certificates.
  - a. http://www.aphis.usda.gov/animal\_health/vet\_accreditation/

#### Step 2:

#### Determine the requirements for pet import into that country.

- a) Use the USDA APHIS website to find import information for most countries. http://www.aphis.usda.gov/regulations/vs/iregs/animals/
- b) Go to the country's US consulate/embassy site if information on the USDA APHIS website is incomplete. There is often a link for pet travel that describes requirements for import. http://www.state.gov/s/cpr/rls/fco/
- c) Find the country's animal import service through hotlinks or by conducting an internet search if you still have questions. Not all countries have such a site. Canada, Japan, and the United Kingdom have very informative websites.
  - Canada: http://www.inspection.gc.ca/english/imp/airse.shtml (note: pet health certificates to Canada are written on a state health certificate and do not require USDA endorsement)
  - Japan: http://www.maff.go.jp/aqs/english/animal/dog/import-other.html
  - United Kingdom (and some European Union info): http://www.defra.gov.uk/wildlife-pets/pets/travel/index.htm
- d) Feel free to call USDA-APHIS-VS if you have questions (307) 432-7960.
- e) Military personnel travelling directly to a US military installation in another country may not be required to fulfill certain import requirements. The owner should verify any waivers with their sponsor or with appropriate military import personnel. This information then needs to be sent to their veterinarian and the USDA-APHIS-VS office.

#### Step 3:

#### Follow the recommended steps for import. Some common "glitches" are listed below.

If required,

- a) Apply a microchip <u>before</u> rabies vaccination.
- b) Use an ISO-compatible microchip (compatibility can be verified with your microchip supplier).
- c) Wait the necessary amount of time between rabies vaccinations and travel (i.e. at least 31 days for Japan).
- d) Draw blood for rabies serology <u>after</u> microchip application and rabies vaccination.
- e) Inform the owner of any waiting times after rabies serology blood draw or vaccination.
- f) Owner must obtain an import permit for some countries. Be aware of permit expiration dates.
- g) Use a bilingual health certificate for certain countries. Links to bilingual certificates are usually included with import instructions.
- h) Request international health certificates from USDA-APHIS-VS if a European Union or bilingual health certificate is not needed.

i) Provide information on any requirements that are waived because the military member is travelling directly to a US military installation abroad.

#### Step 4:

#### Ready documentation for USDA endorsement.

- a) Confirm that the health certificate includes all required information.
- b) Include documentation of all required items for import, such as rabies certificates with serial numbers, dates of vaccination, product expiration, and certificate expiration; microchip ID number documentation; copy of official serology results, import permit.
- c) Collect the fee for USDA-APHIS-VS endorsement from the client. Fees are listed on USDA-APHIS-VS website (http://www.aphis.usda.gov/mrpbs/fmd/vs\_import\_export\_fees.shtml) and should be paid by check or money order. Multiple dogs/cats travelling on health certificates for one owner at the same time to the same location are charged only one fee.
- d) Fax documentation to the USDA-APHIS-WY office (307) 772-2592 for preview. This step is recommended but not required.

#### Step 5:

#### Send paperwork packet to USDA for endorsement.

a) USDA-APHIS-VS

9158 West Blackeagle Drive Boise, Idaho, 83709

Service Center 5 Phone: (208) 373-1620 Fax: (208) 378-5637 vspsid@aphis.usda.gov

b) Send a prepaid envelope or include your account number if the health certificate should be returned by UPS or FedEx.

## **EXPORT USER FEES**

	User fee
Certificate categories	Beginning Oct. 1, 2012
Animal an non animal products	\$51.0
Hatching eggs	48.0
Poultry (including slaughter poultry)	48.0
Ruminants, except slaughter ruminants moving to Canada or Mexico	52.0
Slaughter animals (except poultry but including ruminants) moving to Canada or Mexico	56.0
Other endorsements or certifications	38.00
	User Fee
Number <sup>(1)</sup> of test or vaccinations and Number of animals or birds on the certificate	Beginning Oct. 1, 2012
1-2 test or vaccinations:	
Non slaughter horses to Canada:	
First horse	\$60.0
Each additional horse	7.0
Other animals or birds:	111
Other animals or birds: First animal	121.0
	121.0 7.0
<ul> <li>First animal</li> <li>Each additional animal</li> </ul>	7.0
<ul> <li>First animal</li> <li>Each additional animal</li> <li>3-6 tests or vaccinations</li> </ul>	
<ul> <li>First animal</li> <li>Each additional animal</li> <li>3-6 tests or vaccinations</li> <li>First animal</li> <li>Each additional animal</li> </ul>	7.0
<ul> <li>First animal</li> <li>Each additional animal</li> <li>3-6 tests or vaccinations</li> <li>First animal</li> </ul>	7.0

The user fees prescribed in this section will not apply to an export health certificate if the export health certificate is prepared for endorsement completely at the site of the inspection by an APHIS veterinarian in the course of performing inspection or supervision services for the animals listed on the certificate. If a service must be conducted on a Sunday or holiday or at any other time outside the normal tour of duty of the employee, then reimbursable overtime, must be paid for each service, in addition to the user fee listed in this section.

The VS-WY Area Office will accept check or money order. A credit account may be established with APHIS. Contact the VS-WY Area Office (307-432.7960) for information regarding establishing a credit account with APHIS.

These fees are subjected to change; for current export user fees, as well as other fee categories (including exporting semen & embryos and hourly rate user fees) please call VSWY Office or go online to:

http://www.aphis.usda.gov/mrpbs/fmd/vs\_import\_export\_fees.shtml

#### **TUBERCULOSIS TESTING INFORMATION**

The WSLB requires all veterinarians to have been State TB certified in order to conduct TB testing. Additionally, testing of any species other than cattle or bison requires special training. Contact the VS-WY Area Office for instructions

Tuberculosis Testing in Cattle and Bison

- 1. Use a 3/8" 26 g needle with a ½ cc or 1cc disposable syringe. Draw in one dose, 0.1cc, of USDA Contract Bovine PPD tuberculin at a time.
- 2. Clean the caudal fold with cotton.
- 3. Insert the full length of the needle between the superficial layers of the skin (intradermal), withdraw slightly, and inject. A proper injection will raise a small bleb at the injection site.
- 4. Read the test at 72 hours (plus or minus 6 hours).
- 5. Read the test by palpation and observation. This is to be done by the veterinarian that injected the animal(s).
- 6. Note all responses on the test chart and the record the animal(s) as suspect.
- 7. Suspects must be reported by telephone, on the day of observation, to the Veterinary Medical Officer (VMO) in that section (see section map) including weekends and after hours. Make a copy of the test chart available for the Section VMO. If you are unable to reach the Section VMO, contact the VS-WY Area Office and fax a copy of the test chart to the area office. The comparative test must be conducted by the VMO within 10 days of initial injection.
- 8. The testing veterinarian is held responsible for the proper application and reading of tuberculin tests.
- 9. Test records must be completed and forwarded within 10 business days of observation

Species	Dose and Type	Site	Read Test
Cattle *	0.1 ml PPD Bovis	Caudal Fold	72 hrs
Horse	Not Reliable		
Camelids	0.1 ml PPD Bovis	Axillary Region	72 hrs
Sheep, Goats	0.1 ml PPD Bovis	Caudal Fold	72 hrs
Swine	0.1 ml PPD Bovis	Caudal Fold Vulvar lips	48 hrs
	0.1 ml PPD Avian		
Poultry	0.1 ml PPD Avian	Wattle	48 hrs
Dogs	If temperature of dog is within normal range, inject 0.75 ml PPD Bovis, SQ. Check temperature every 2 hours for 12 hours. A 2° F rise in temp is a positive test.		
Cats	Not Reliable		
Other ungulates	0.1 ml PPD Bovis	Side of Neck, eyelid, or caudal fold	72 hrs
Cervidae **	0.1 ml PPD Bovis	Side of Neck	72 hrs

10. \* Requires State TB Certification in order to conduct TBCF testing. For training information, contact the WY Livestock Board

11. \*\* Must receive training from USDA-APHIS-VS in order to conduct testing in these species.

## **TUBERCULOSIS TEST RECORD (VS FORM 6-22)**

		cool								FOR COMP		OGRA			M APPRO NO. 0579		
				1	UBERG	ULOS	18	TES	ST REC	ORD				F.			
COUNTY	TWP SEC HERE	OWNER'S	S NAME -	LAST	FIRST				M	PREVIOUS TE	ST DATE	VET	CODE	TOTAL	RE	N SUS	
IERD NUMBER		OWNER'S	S COMPL	ETE ADD	RESS					Expense Expense I certify: That this test v	vas made and	Dwn Expe	er's ense me on e	ach of the :	DATE L	téled belo	
					ſ		SE	C.	FARM NO.	on the dates a That when pay agreement nur other source.	ment is claim	led at pro	gram exp	pense in ac	cordance	with	
	IN FOR TEST 4	-	c	OMPLETE ALL ELIGR	HEAD TEST OF	5	1	SUM	MARY 8	PRACTITIONE	R'S SIGNAT	URE 9			TELEPH	IONE NO	
ERD (RE) 2 COREDIT	RETEST 6 TRACING 7 REG. KILL	vi								PRACTITIONE	R'S NAME (	Please pl		///	100 100 100	AGREE CODE	
AILK 3 DADINANCE	TRACING B REACTORS							SUS- PECT		INJECTION	11	DATE			HOUR		
ALE-SHOW 4	TRACING 9 EXPOSED		METHOD OF TEST					REAC- TOR		OBSERVATIO	12	C	ATE	ноц			
	OTHER 10		ERVICAL (Bovin	7		ervid)		TOTAL		REACTORS TAG	TAGGED AND BRANDED		ið			AGREE CODE	
1	NUMBER	AGE	BREED	SEX	RESULTS SIZE NRS	REACTOR TAG NO.	1		IDENTIFIC NUME			BREED	IREED SEI		NRS	REACTOR TAG NO	
1	13	14	15	16	17			16									
2			2				17						Î	1			
3	2						18							1			
4								19								1	
5						1	T	20					1	1			
6						1	T	21									
7							22						1	1			
8		-				1	23							1			
9		1				1	24			22	1		0.00				
10						1	T	25			1	1945) 					
11				1			t	26		ate.							
12								27		Carcolity							
13		1				1	T	28									
14							t	29				3 DV					
15		+						30		15-001			1		0-234	(normet) I	
↑		1	-	-	<b>↑</b>	l herei	by a	i cknowle	dge receivii	ng a copy of th	is record wi	hich I	-			5	
RT - Retag NA - Natural A PA - Purchase				S - S.	egative ispect eactor	have e DATE	exan	nined an	od tind corre	IGNATURE				HIS AUTH EST EXPI		NTO	

According to the Paperwork Reduction Act of 1995, no persons are required to respond to a collection of Information unless it displays a valid CMB control number. The valid CMB control number for this information collection is 0579-0084. The time required to complete this information collection of information collection is obstrated to average 3 hours per response, including the time for reviewing instructions, search existing data sources, additional endormation collection of information collection of information collection of the collection of information collection of the collec

PART 1 - OFFICE

## COMPLETING TUBERCULOSIS TEST RECORDS

All test charts must be completed **legibly in their entirety** and will reflect the true status as determined by the testing veterinarian. If an item is not applicable, mark an "NA" or a dash indicating that it has been reviewed.

- 1. STATE: Wyoming, may be abbreviated WY.
- 2. COUNTY: Name of county where animals are located.
- 3. HERD OWNER'S NAME: Legal name of owner should be entered in this block, last name first. If a ranch/dairy name, follow it with a contact person and physical location of the animals, complete address including zip code. If a livestock market, put name and address of the market in box and put the owner's name above.
- 4. REASON FOR TEST: Place an "X" in the appropriate box. For Sale or Show, please circle which one it is. If Movement or any other reason not specified, check "OTHER" and write the reason in the box.
- 5. COMPLETE HERD TEST: If the whole herd was tested, check YES and give the number of test eligible animals in the herd.
- 6. KIND OF HERD: Indicate the kind of herd.
- 7. METHOD OF TEST: Place an "X" in the appropriate box. Alternate sites should be indicated.
- 8. SUMMARY: Indicate the number of negatives, suspects and the total number tested.
- 9. PRACTIONER' NAME and SIGNATURE: Always sign the test record and print your name below your signature.

## **10.** AGREE CODE: *Fill in your WY Federal Accreditation Number or your State License Number. The WY Veterinary License Number is preferred.*

- **11**. INJECTION/DATE/HOUR: Initials of veterinarian who injects the animals, date and hour of the test.
- 12. OBSERVATION/DATE/HOUR: Initials of the veterinarian who observes the test results, date and time. The observation should be completed 72 hours (+/- 6) following injection. It MUST be the same veterinarian who injects and observes.
- 13. IDENTIFICATION: This must be an OFFICIAL identification, usually a 9-digit alphanumeric USDA ear tag which is unique to each animal. An official vaccination tag is acceptable in place of a silver USDA tag. An animal carrying an official tag (even if from other states) **should not be retagged** nor shall the ear tag be removed. In instances where more than one official tag is present, all tags must be recorded. Currently RFID identification must be accompanied by a USDA silver or official vaccinate ID. If using registration tattoos, give the entire tattoo (must match registration papers, which may be requested), along with the brand on the animal, and their location. Bangle tags are not considered official identification but should be noted along with the official ID. Please indicate if the animal has been re-tagged by putting RT in the space before the identification number. Should you have any questions regarding identification, please contact the VS-WY Area Office.

- 14. AGE: Note the age of the animal in years (Y) or months (M).
- **15**. BREED: Enter the 2 letter breed abbreviation. A list of standardized breed codes is provided. For example, the code for Angus is AG, not AN. If animal is a crossbreed/mixed, the code is XX. Black angus is not a standard breed (and as such, the code BA is for Barzona). "Beef" is also not a breed.
- **16**. SEX: Self-explanatory. If castrated, neutered, etc. please note the codes to be used (e.g. castrated male is ST for steer).
- **17**. RESULTS: N = negative or S = suspect.
- 18. OWNER SIGNATURE: The owner or his agent should sign and date the record as of the date of observation.

## **TUBERCULOSIS ACCREDITATION USDA UNIFORM METHODS & RULES**

Because the regulations are currently evolving and changing at a rapid pace, including excerpts would be outdated shortly after they were included. Therefore, it has been decided to NOT include excerpts from the UMR at this time. However, the links below provide access to the Tuberculosis UMRs for various species and should be referred to if you need specifics on Tuberculosis rules and methodology.

The location of the actual regulations would be the 9CFR. The CFR also contains the details for many other regulations that Accredited Veterinarians must adhere to. Therefore, a link to that is also included below.

## 2005 Bovine TB UMR (Cervids not included)

http://www.aphis.usda.gov/animal\_health/animal\_diseases/tuberculosis/downloads/tbumr.pdf

### 1999 Bovine TB UMR (Cervid section valid)

http://www.aphis.usda.gov/animal\_health/animal\_diseases/tuberculosis/downloads/bov tbumr.pdf

### 9CFR

http://www.gpo.gov/fdsys/pkg/CFR-2000-title9-vol1/content-detail.html

## **BRUCELLOSIS TESTING INFORMATION**

- 1. Preferably, blood samples should be collected in a serum separator vaccutainer tube or a plastic 5cc microbleeder tube.
- 2. Write your Agreement Code and a sequential number corresponding to each sample tube on the VS Form 4-33 (Brucellosis Test Record). Label tubes on the collar (wipe first!) with a Sharpie marker to avoid accidental erasure.
- 3. The blood samples should be allowed to clot at room temperature; AVOID heat and cold extremes and direct sunlight. After clotting, place samples on the top shelf of a refrigerator. **DO NOT FREEZE!**
- 4. All blood samples should be submitted to a commercial diagnostic laboratory (see examples on the laboratory list 5-2).
- 5. OVERNIGHT samples to ensure arrival at the laboratory the next working day. If you collect blood samples on a Friday or Saturday, refrigerate them over the weekend and overnight on Monday. If samples are allowed to sit 2-3 days in the heat or extreme cold they may arrive hemolyzed and will be useless.
- 6. A VS Form 4-33 (Brucellosis Test Record) must be used for all field testing.
- 7. No unofficial card or CITE tests are to be done in the field.

## **BRUCELLOSIS TEST RECORD (VS FORM 4-33)**

ERD NU	MBER	8	HERD OWNER	LAST		RUC			1.	NITIAL	-	PREVI	DATE	VET	CODE	тс	TAL	REA	SUS
		10.004			3			-211		100	_		1			ana			
WNER N	UMB	ER	ROUTE-STREET	ROAD									EDERAL	FOR PAYN	FEE	8			PRIVATE (Owner's
EST PR	OG.	WBBS	POST OFFICE			5	TATE	ZIP CODE EMPLOYEE BASIS COUNTY I certify: That I have drawn blood samples from each animal identified								Expense)			
	1000			RGE	TWP SE	IC	DISTRIC	т	FAI	RM UNI	T	correctl number existing	y listed e , all num r official	each tube bers and eartaos h	number letters o ave not l	with con all earta been reta	nplete co Igs have gged, an	rresponding been listed, d when payr	identification cattle with nent is claimed
Slaughte Rea Lyst. Mki			Hd Cert./ 6 /alidation Post Move 7		DMPLETE HERD TEST OF					MARY	7	at progr	am expe	nse in ac be receiv	cordanc	e with ag	reement	number bélo	w, no payment
Rea Susp. Ri		3	Quar. & Test		NO	ANIMAL	5	NEG	F	0,	s	IGNATU	RE	[	9		10.00		AGREE COD
Test	8	4	Area Test 9	6	NO KIND OF H	ERD		sus			R	OUTE. 5	TREET.	ROAD		198-0300			DATE BLED
Diagnosi		5	Epidemiology Other 10	DAIRY				PEC	r.	í		OST OF	ELC.E			CTAT	F	ZIP CODE	11 FIELD TEST
Pvi. Sale			Specify below)		L below	R (Spec ]:	in a	REA			1	051 01	FICE			STAT		ZIP CODE	DONE BY
				PLACE	DAT	TE		тот	AL		R	EACTOP	RS TAG	GED AND	BRAN	DED			AGREE, COD
ATE LIS	TED		1 1	BY								ABORAT	ORY RE	SULTS		TEST	REN	ARKS	REACTOR TAG NUMBER
TUBE NO	2		RECORD ALL IDENTIFICATION NUMBER (S)		VACC TATTOO	AGE	BREED	SEX	FLD	RST	CARD	STT	RIV	CF		in- terp	ADDI	TIONAL RMATION	
12	13	'	14		15	16	17	18								19		20	21
	Π	2														$\square$			
	+	3				+			$\vdash$	-						$\left  \right $			
1100000									_										ļ
		1																	
	10	5			PONON I				Γ										
	+	6					s			-								<u>)</u> .	-
		7										_			-				
		ŕ																	
		8															ern anna ann	6371	
- 72		9				-		-	t										
	-	10		1000 0000000					-	-									
		1000													Menna				
Paratesis (11)		11					Neime-Autoca S									lĺ			
		12						-	1		-								
2	+	13						-	-		-	-				$\left  \right $			
			-													$\square$			
		14																	
		15					1995. 1												
		<u> </u>	~								I	L		1					
NA - N	atura	AB - A al Additio ased Add	n Eart	ord ALL ag(s) and oo(s)	Record Legible Charact		N -	Nega Posi	ative	S	- Sus		lassifie	d by: ssified:					TEST UTHORIZATIO EXPIRES

ALL INCOMPLETE RECORDS WILL BE RETURNED FOR COMPLETION

## **COMPLETING BRUCELLOSIS TEST RECORDS**

All test charts must be completed **legibly in their entirety** and will reflect the true status as determined by the testing veterinarian. If an item is not applicable, mark an "NA" or a dash indicating that it has been reviewed.

- 1. STATE: Wyoming, may be abbreviated WY.
- 2. COUNTY: Name of county where animals are located.
- 3. HERD OWNER'S NAME: Legal name of owner should be entered in this block, last name first. If a ranch/dairy name, follow it with a contact person and physical location of the animals, complete address including zip code. If a livestock market, put name and address of the market in box and put the owner's name above.
- 4. REASON FOR TEST: Place an "X" in the appropriate box. For Sale or Show, please circle which one it is. If Movement or any other reason not specified, check "Other" and write the reason in the box.
- 5. COMPLETE HERD TEST: If the whole herd was tested, check YES and give the number of test eligible animals in the herd.
- 6. KIND OF HERD: Indicate the kind of herd.
- 7. SUMMARY: Indicate the number of negatives, suspects and the total number tested.
- 8. CERTIFICATION FOR PAYMENT: Always check private, unless contracted by the State.
- 9. PRACTICTIONER'S SIGNATURE and ADDRESS: Sign your name legibly. Because there is no room for your printed name on this form, *your signature must be legible*. Indicate your mailing address.

## **10**. AGREE CODE: *Fill in your WY Federal Accreditation Code or your WY Veterinary License Number. The WY Veterinary License Number is preferred*.

- **11**. DATE BLED: Enter the date the animals were bled.
- **12**. TUBE NUMBER: Use consecutive numbers. Do not duplicate numbers of samples mailed to the laboratory on the same day. Write the number and your vet accreditation code on the top of each blood tube.
- **13**. COLUMN "2": Indicate in this column if the animal has been re-tagged (RT), is a natural addition (NA), purchased addition (PA), or aborter (AB). The codes are located at the bottom of the column.
- 14. IDENTIFICATION NUMBER: This must be an OFFICIAL identification, usually a 9-digit alphanumeric USDA ear tag which is unique to each animal. An official vaccination tag is acceptable in place of a silver USDA tag. An animal carrying an official tag (even if from other states) shall not be retagged nor shall the ear tag be removed. In instances where more than one official tag is present, all tags shall be recorded. Currently RFID identification tags listed on a separate attachment must have a copy attached to each carbon copy of the Brucellosis forms.

- 15. VACCINATION TATTOO: Enter as shown in the animal's ear. Record all legible characters.
- **16**. AGE: Note the age of the animal in years (Y) or months (M).
- 17. BREED: Enter the breed abbreviation. A list of standardized breed codes is provided. For example, the code for Angus is AG, not AN. If animal is a crossbreed/mixed, the code is XX. Black angus is not a standard breed (and as such, the code BA is for Barzona).
- 18. SEX: Female (F) or male (M). Steers are **not** tested.
- **19**. TEST INTERPRETATION: N = negative, S = suspect, or R = reactor
- 20. REMARKS AND ADDITIONAL INFORMATION: Additional info and/or other pertinent data. This includes plastic ear tags and neck chains. Always correlate these with a USDA silver ear tag. With commercial tags, show the type and color.
- 21. REACTOR TAG NUMBER: Reserved for reactor tag placed in the left ear of a brucellosis infected animal.

## **BRUCELLOSIS VACCINATION INFORMATION**

All brucellosis vaccinations in Wyoming will be by use of a 2ml dose of approved *Brucella abortus* vaccine given subcutaneously. RB-51 vaccine replaced Strain 19 vaccine as of September 1, 1996. PRIOR PERMISSION MUST BE OBTAINED from the State Veterinarian for Strain 19 use on any animal. The age for vaccination of both dairy and beef heifers is between 4-12 months of age, with 5 months the ideal age. ONLY accredited veterinarians and State or Federal officials are authorized to perform brucellosis vaccinations. All vaccinated animals must be permanently identified as vaccinates. **All vaccination records must be** 

### filed with the State-Federal office within 7 days.

**Adult vaccinations** are only to be administered with **prior** approval by the State Veterinarian. Application information is at: http://wlsb.state.wy.us/Animal%20Health/Brucellosis/24Aug11 Adult Vaccination Application.pdf

**Approved, official identification** of calf-hood vaccinated animals consists of a vaccination tattoo plus one of the following:

one of the following:

- An official vaccination ear tag;
- A registration brand; or
- A registration tattoo

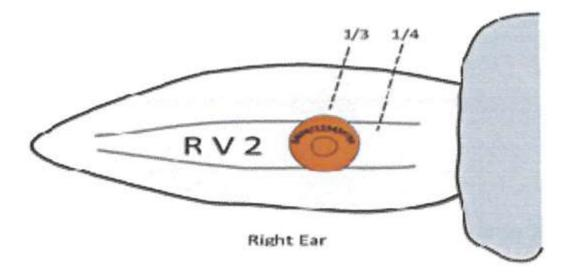
If an official USDA ear tag is already present in the ear, the animal SHOULD NOT BE RE-TAGGED with an official ear tag. All vaccinations must be reported on VS Form 4-24 (Short Brucellosis Vaccination Record) or VS Form 4-26 (Long Brucellosis Vaccination Record)

Ear tags and tattoos are placed in the RIGHT ear. The tattoo, for RB51 vaccinates, shows the US Registered Shield (looks like the letter V), preceded by the letter R, and followed by a number corresponding to the last digit of the year in which the vaccination was done. For calendar year 2012, the tattoo would read/look as follows:





## **PLACEMENT OF ELECTRONIC (RFID) EARTAGS**



Proper placement of the eartag in Wyoming is in the right ear between the cartilage ribs of the ear approximately one quarter to one third distal to the base of the ear leaving enough of the ear available to place the official tattoo next to the tag (see schematic above). The female portion of the tag showing all 15 digits of the "840" number should be on the inside of the ear. Be sure to leave sufficient space between the RFID tag and the official tattoo to allow for proper healing, retention, and reading.

## **BRUCELLOSIS VACCINATION RECORD (VS FORM 4-24)**

COUN	1	CODE	СООР			TE-FEC		Y REPORTED ADICATION PROGRAM G U.S. DEPARTMENT OF AGRICULTURE ANIMAL AND PLANT HEALTH INSPECTION SE VETERIMARY SERVICES							
HERD NUMBER HERD OWNER LAST							VACCINE USED	TION DATE							
OWNE	RNUMBER	FULL						Z VACC. TATTOC							
-	OF HERD									P CODE CERTIFICATION FOR PAYMENT 11					
REMA	EMARKS WBBS			RGE	TWP	SEC	DISTR	RICT FARM UNIT EMPLOYEE Great Country (Federal) COUNTY I CERTIFY THAT: (1) I have vaccinated v Strain 19, tattooed and eartagged or oth							
NO.		FICATION	AGE (Mo./ YR.)	BREED	SEX	P/B- GRADE	* TATTOO	UM.	& R, and recorde	animals listed hereon as prescribed by the Brucellosis all information as prescribed by State regulations; aimed at program expense in accordance with agree-					
,	1	6	17	18	19	20	21	sou	nt numbér below i irce.	no payment has been or will be received from any othe					
2								Sign	ature 12		Agree. Code				
3			_					ICE	RTIFY THAT the a	F OWNER OR WI		d and identified			
4	202		_						he above named of ature	owner.	Date				
5							_	CER	[]			TION OTATIO			
6		(i)	_					CERTIFICATION FOR RE-ESTABLISHING VACCINATION ST/ * indicate tattoo of animals previously vaccinated in appropriate colur I CERTIFY THAT I have personally examined the animal(s) noted hereon, a read the official tattoo(s) and have retarged them as shown.							
8		277						Signature Date							

VS FORM 4-24 (AUG 83) Previous edition may be used.

PART 1 - OFFICE

## COMPLETING BRUCELLOSIS VACCINATION RECORDS

All test charts must be completed **legibly in their entirety** and will reflect the true status as determined by the testing veterinarian. If an item is not applicable, mark an "NA" or a dash indicating that it has been reviewed.

- 1. STATE: Wyoming can be abbreviated as WY.
- 2. COUNTY: Name of county in which tested animals are located.
- 3. HERD OWNER: Legal name of owner should be entered in this block, last name first. If a ranch/dairy name, follow it with a contact person and physical location of the animals, complete address including zip code.
- 4. VACCINE USED: This will be RB-51, unless permission to use Strain 19 has been obtained.
- 5. EXPIRATION DATE: This is the expiration date of the vial of vaccine being used.
- 6. SERIAL NUMBER: This is the serial number from the vial of vaccine being used.
- 7. DOSAGE: Mark the appropriate dosage being used, full or reduced.
- VACCINATION TATTOO: Place the tattoo being applied to the animals in this block, it should read: type of vaccine {R}, shield {V} and last number of the calendar year in which the vaccine is administered [0-9], e.g. RV1 for 2011.
- 9. KIND OF HERD: Indicate the kind of herd; Dairy, Beef, or Mixed.
- **10**. CV or AV: CV is for calfhood vaccinate, AV is for adult vaccinate. Adult vaccination is only to be administered with prior approval of the State Veterinarian and the AVIC.
- **11**. CERTIFICATION FOR PAYMENT: Always check private, unless contracted by the State.
- 12. SIGNATURE: Sign your name legibly. Because there is no room for your printed name on this form, your signature must be legible.
- 13. DATE OF VACCINATION: Enter the date the animals were vaccinated.
- **14**. AGREE CODE: *Fill in your WY Federal Accreditation Code or your WY Veterinary License Number. The WY Veterinary License Number is preferred.*
- **15**. CERTIFICATION OF OWNER OR WITNESS: The owner or designated agent must sign and date the vaccination record.
- 16. IDENTIFICATION NUMBER: Place the official ear tag number (the vaccination tag number) in this block. If using registration tattoos, give the entire tattoo (must match registration papers, which may be requested), along with the brand on the animal, and their location.

- 17. AGE: Note the age of the animal in years (Y) or months (M).
- 18. BREED: Enter the breed abbreviation. A list of standardized breed codes is provided. For example, the code for Angus is AG, not AN. If animal is a crossbreed/mixed, the code is XX. Black Angus is not a standard breed (and as such, the code BA is for Barzona).
- **19**. SEX: Enter F. The only official calfhood vaccinates are female.
- 20. P/B-GRADE: Mark this block if the animals are purebred (registered) or grade calves.
- 21. \*TATTOO: If you are retagging animals previously vaccinated and tattooed, show the existing tattoo. Sign and date the "Certification for Re-Establishing Vaccination Status" block.

## **BRUCELLOSIS IN THE GREATER YELLOWSTONE AREA (GYA)**

The Greater Yellowstone Area (GYA), Yellowstone National Park (YNP) and the area surrounding it, is the last known remaining area of brucellosis in the country. Brucellosis is endemic in YNP and Grand Teton National Park bison, and in some GYA elk herds. GYA bison brucellosis prevalence is 40-50% or greater and GYA elk brucellosis prevalence varies depending upon the herd unit. The Interagency Bison Management Plan is used to mitigate transmission of brucellosis from YNP bison to cattle in Montana and a plan to mitigate brucellosis transmission from elk. Wyoming and Idaho also have plans to mitigate transmission of brucellosis from wild elk and bison to cattle.

http://www.aphis.usda.gov/animal\_health/animal\_dis\_spec/cattle/downloads/cattle-bison.pdf

#### WYOMING DESIGNATED SURVEILLANCE AREA

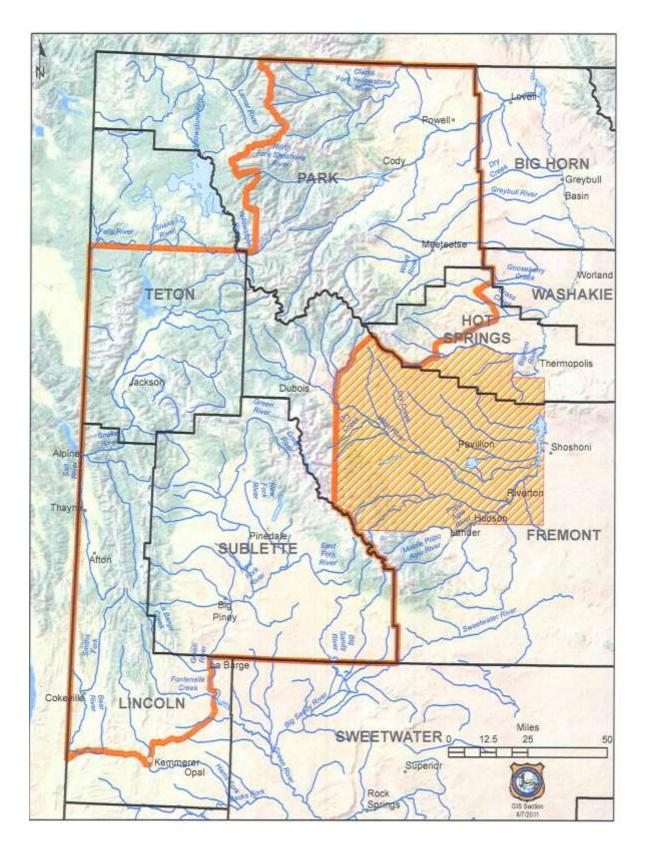
The boundaries of the Designated Surveillance Area are redefined to include as described: Beginning where the Wyoming-Montana state line intersects the Park and Big Horn County line, southerly along said county line to the Park and Washakie County line; south along said county line to the Washakie and Hot Springs County line; east then south along said county line to State Highway 431; west along said highway to State Highway 120; southeasterly along said highway to the Upper Cottonwood Creek Road (Hot Springs County Road 10); westerly then southerly along said road to the Owl Creek Road (Hot Springs County Road 1); southerly along said road to South Fork Owl Creek; westerly up said creek to the Northwest corner of the Wind River Indian Reservation boundary; southerly along the west boundary of said Reservation to the boundary between Fremont and Sublette Counties; southeasterly along said county line to the boundary between Sublette and Sweetwater Counties: west along said county line to the Sublette and Lincoln County line; west along said county line to U.S. Highway 189; southwesterly along said highway to U.S. Highway 30; westerly along said highway to State Highway 89; west along said highway to the Wyoming state line; north along said state line to the boundary between Wyoming and Yellowstone National Park; east along the southern boundary of YNP to the southeast corner of YNP; following the YNP border north to the Montana/Wyoming line; east along said state line to the Park-Big Horn County line.

http://wlsb.state.wy.us/Animal%20Health/Pics/New%20DSA.jpg

#### **Requirements for movement of cattle out of DSA**

http://wlsb.state.wy.us/NewsReleases/Rules/BoardOrder2011-03.pdf

## WYOMING DESIGNATED SURVEILLANCE AREA MAP



#### **BRUCELLOSIS USDA UNIFORM METHODS & RULES**

Because the regulations are currently evolving and changing at a rapid pace, including excerpts would be outdated shortly after they were included. Therefore, it has been decided to NOT include excerpts from the UMR at this time. However, the links below provide access to the Brucellosis UMRs for various species and should be referred to if you need specifics on Brucellosis rules and methodology.

The location of the actual regulations would be the 9CFR. The CFR also contains the details for many other regulations that Accredited Veterinarians must adhere to. Therefore, a link to that is also included below.

#### 2003 Bovine Brucellosis UMR

http://www.aphis.usda.gov/animal\_health/animal\_diseases/brucellosis/downloads/umr\_bovine\_bruc.pdf 2003 Cervid Brucellosis UMR http://www.aphis.usda.gov/animal\_health/animal\_diseases/brucellosis/downloads/bcervumr.pdf 1998 Swine Brucellosis UMR http://www.aphis.usda.gov/animal\_health/animal\_dis\_spec/swine/downloads/sbruumr.pdf 9CFR http://www.gpo.gov/fdsys/pkg/CFR-2000-title9-vol1/content-detail.html

## EQUINE INFECTIOUS ANEMIA (EIA) TESTING ON VS FROM 10-11

See reverse for mo	ore OMB informati	ion.						FORM	APPROVED	- OMB N	VUMBER (	0579 - 0127
U.S. DEPARTMENT OF AGRICULTURE ANIMAL AND PLANT HEALTH INSPECTION SERVICE EQUINE INFECTIOUS ANEMIA LABORATORY TEST (VS Memorandum 555.16)				SERIAL NO		1. ACCESSION NUMBER 2. DATE BLOO DRAWN						
Forms Withou				The Ho	orse and Co	mplete Addre Not Be Proce	sses Incl	uding	Zip Code	s, Cour	nties, a	nd Telephor
REASON FOR TESTIN	0		Show		First Test	Z NAME A				VET (Dia)	and asked a	(and the set
Market	Change of Own	enhip	Retest	And a second	Export	Le traine ro	TO ADDITE.	10 01 0	ADECIMAN	NET (PIE)	ese prin c	n type?
GEOGRAPHIC INFORM	and the set of the set	VETERIN	ARY LICENS	Æ	E TEST TYPE				_			
SYSTEMS (GIS) LAT:		OR ACCE	REDITATION	NO.	ELISA					Zip C	Code	
LONG:			1775		AGID	Tel No.	- north			Cour	nty	
NAME AND ADDRE	ESS OF OWNER	(Please pr	nint or type)			B NAME A	ND ADDRES	IS OF VE	TERINARIA	N (Flease	e print or t	Nbe)
	1		Zip Code	_					_	Zip C	ode	
el No.			County			Tel No.				Coun	ity	
			CERTIF	CATION	N OF FEDERA	LLY ACCREDIT	ED VETER	INARIA	N			
				this Forn	n was drawn b	y me from the ho				ate indica	ated abo	ve.
SIGNATURE OF FED	DERALLY ACCRED	ITED VETER	RINARIAN			TYPE OR	PRINT SIGN	ATURE NA	ME		12.	SIGNATURE DAT
			C ined this fo	ERTIFIC	to the best of	WNER OR OWN my knowledge ar	ER'S AGE id belief, th	NT is form	is true, com	ect and (	complete	
SIGNATURE OF OW	NER OR OWNER'S	AGENT				14 TYPE OR	PRINT SKIN	TURE NA	ME		15.	SIGNATURE DAT
ube Official	18. Io/Brand		Name	of Horse		[20] Color	21. Bree		Electron LD. No		23. Age or DOB	24. M - Male Sex F - Fem
	1.554								3			G - Geld
A		SHOW	ALL SIG	SNIFIC			S, BRANI	DS, AN	D SCARS		/	N
		SHOW	ALL SIG	SNIFIC/	ANT MARKI	NGS. WHORLS	5 3	DS, AN		3	K	
		SHOW	ALL SIG	1 - Corr	onet. 2 - Pastern	3 - Fetlock, 4 - Kn	5 3 3	DS, AN		3 2	K	
1 2 1 2 1 2		SHOW	ALL SIG	1 - Corr	onet. 2 - Pastern	A Jack	5 3 90, 5- Hock EMARKS			3 2 2		1
		SHOW	ALL SIG	1 - Corr	onet. 2 - Pastern	3 - Fetlock, 4 - Kn	5 3 3 EMARKS S AND BRAM			3 2 2	K	-
7 LEFT FORELIMB		SHOW	ALL SIG	1 - Corr	onet. 2 - Pastern	3 - Fetbock, 4 - Kin RIPTION AND R	5 3 3 5 4 90, 5 - Hock EMARKS 5 AND BRAN			3 2 2	K	-
7 LEFT FORELIMB		SHOW	ALL SIG	1 - Corr	onet, 2 - Pastern	3 - Fetlock, 4 - Kin RipTion AND R 28, OTHER MARK 28, RIGHT FOREI	5 3 3 5 4 80, 5 - Hock EMARKS 3 AND BRAN JMB			3 2 2		-
7 LEFT FORELIMB		SHOW		1 - Corr	onet, 2 - Pastern CATIVE DESC	3 - Fellock, 4 - Kin RIPTION AND R 28. OTHER MARK 28. RIGHT FOREL 26. RIGHT HINDL	5 3 3 EMARKS 35 AND BRAM IMB	22	D SCARS	3 2 2		-
7 LEFT FORELIMB		SHOW		1 - Core	onet, 2 - Pastern CATIVE DESC	3 - Fetbock, 4 - Kn RIPTION AND R 28. OTHER MARK 28. RIGHT FOREL 26. RIGHT HINDL ATORY USE ON	5 3 3 EMARKS 35 AND BRAM IMB	22		3 2		
A 1 1 1 1 1 1 1 1 1 1 1 1 1 1		SHOW	22	1 - Core NARE	onet, 2 - Pastern CATIVE DESC	3 - Fetlock, 4 - Kin RIPTION AND R 28. OTHER MARK 28. RIGHT FORES 30. RIGHT HINDL ATORY USE ON 33. DATE REPOR	5 3 3 EMARKS 35 AND BRAM IMB	22	ST RESULTS Negative	3 2		
7 LEFT FORELIMB			22	DATE RE	onet, 2 - Pastern RATIVE DESC	3 - Fetlock, 4 - Kin RIPTION AND R 28, OTHER MARK 28, RIGHT FOREI 30, RIGHT HINDL 30, RIGHT HINDL 31, DATE REPOR	5 3 3 EMARKS 5 AND BRAM INF INF INF INF INF INF INF INF	22 05 34. TEJ 35. RE	ST RESULTS Negative	3 2 2		

#### COMPLETING EQUINE INFECTIOUS ANEMIA TEST RECORDS (VS FORM 10-11)

- 1. ACCESSION NUMBER: The accession number is assigned by the laboratory. Leave blank.
- 2. DATE BLOOD DRAWN: Self-explanatory. If there are any time constraints on the test (as with exports), they are from the date that the sample is drawn rather than from the date the sample is submitted or the date the test result is reported.
- 3. REASON FOR TESTING: Mark the appropriate box.
- 4. GEOGRAPHIC INFORMATION SYSTEMS (GIS): Enter longitude and latitude if applicable.
- 5. VETERINARY LICENSE OR ACCREDITATION NUMBER: Fill in your WY Federal Accreditation Code (**not** your state license number).
- 6. TEST TYPE: Mark the appropriate box.
- 7. NAME AND ADDRESS OF STABLE/MARKET: Enter the name, address, and telephone number of where the horse is stabled or the auction market is located.
- 8. NAME AND ADDRESS OF OWNER: Enter the name, complete mailing address, and telephone number of the owner.
- 9. NAME AND ADDRESS OF VETERINARIAN: Enter your name, complete mailing address, and telephone number.
- 10-12. CERTIFICATION OF FEDERALLY ACCREDITED VETERINARIAN: Make sure your name is legibly printed
- **13-15.** CERTIFICATION OF OWNER OR OWNER'S AGENT: This section provides the veterinarian legal protection when misrepresentation of a horse is suspected; this is optional and is not required to complete the form.
- 16-24. DATA IDENTIFYING THE ANIMAL BEING TESTED: Fill out as completely as possible. This area can cause the greatest number of problems, especially during interstate or international movement. *The description must match the horse exactly*; therefore, be precise when indicating the markings.
- **16**. TUBE NUMBER: Enter tube number if applicable.

- **17**. OFFICIAL TAG NUMBER: Enter tag number if applicable.
- **18**. TATTOO/BRAND: Enter tattoo or brand if applicable.
- **19**. NAME OF HORSE: Enter the horse's complete name.
- 20. COLOR: Enter the color of the horse.
- 21. BREED: Enter the breed of the horse.
- 22. ELECTRONIC ID NUMBER: Enter the animal's electronic I.D. number if applicable.
- 23. AGE OR DOB: Enter the horse's age in years or exact date of birth if available.
- 24. SEX: To indicate the sex, use the codes listed on the form.
- SHOW ALL SIGNIFICANT MARKINGS, WHORLS, BRANDS, AND SCARS: Fill in the silhouettes as needed to accurately describe the individual animal. If no markings exist, write, "NONE".
- 25-30. NARRATIVE DESCRIPTION AND REMARKS: *Fill out as completely and precisely as possible—this must match the animal & the drawing.* On the reverse side of the top [white] sheet in the carbon pack, you will find narrative descriptions and suggested language for these blocks.

#### **2007 EIA UMR**

http://www.aphis.usda.gov/vs/nahss/equine/eia/eia\_umr\_jan\_10\_2007.pdf

#### SCRAPIE INFORMATION AND TAGS

Scrapie is a fatal, degenerative disease affecting the central nervous system of sheep and goats. It is among a number of diseases classified as transmissible spongiform encephalopathies (TSE). The scrapie agent is thought to be spread most commonly from the ewe to her offspring and to other lambs through contact with the placenta and placental fluids. Signs or effects of the disease usually appear 2 to 5 years after the animal is infected but may not appear until much later. After the onset of clinical signs, death is inevitable. The signs of scrapie vary among individual animals and develop very slowly. Due to damage to nerve cells, affected animals usually show behavioral changes, tremor (especially of the head and neck), rubbing and locomotor incoordination that progresses to recumbency and death.

A sheep or goat that exhibits any of the following clinical signs of scrapie must be reported to a State or

<u>APHIS representative</u>: weight loss despite retention of appetite; behavioral abnormalities; pruritus (itching); wool pulling; biting at legs or side; lip smacking; motor abnormalities such as incoordination, high stepping gait of forelimbs, bunny-hop movements of rear legs, or swaying of back end; increased sensitivity to noise and sudden movement; tremor, star gazing, head pressing, recumbency, or other signs of neurological disease; or chronic wasting.

An infected animal may appear normal if left undisturbed at rest. However, when stimulated by a sudden noise, excessive movement, or the stress of handling, the animal may tremble or fall down in a convulsive-like state.

The genetics of the sheep affects their susceptibility to scrapie. Two locations on DNA that code for prion protein are particularly important for scrapie susceptibility: codons 136 and 171. Codon 136 may code for either of the amino acids alanine (A) or valine (V). Codon 171 may code for the amino acids arginine (R), glutamine (Q), histidine (H), or lysine (K).

Research indicates that QQ sheep and goats are the most susceptible to scrapie infection; whereas QR sheep are much less susceptible and RR sheep are resistant. The designations QQ, QR and RR refer to the results of an official genotype test conducted at codon 171. H, K or any amino acid other than R at codon 171 will be treated as equivalent to Q at codon 171.

Currently, in Wyoming, all black- or mottle-faced sheep, plus any sheep tested as a QQ, are required to have a scrapie test (Third eyelid test, or rectal mucosa test).

The Scrapie Flock Certification Program (SFCP) is designed to monitor flocks and certify the scrapie status of the animals enrolled in the program. Any sheep or goat owner may apply to participate in the SFCP. The program provides participating producers with the opportunity to protect their sheep from scrapie and to enhance the marketability of their animals through certifying their origin in scrapie-free flocks.

#### **Wyoming Scrapie Rules**

http://soswy.state.wy.us/Rules/RULES/6024.pdf

Briefly, SFCP participants are required to:

- 1) establish and maintain records;
- 2) make animals and records available for inspection by State or APHIS representatives;
- 3) schedule an annual inspection within 11-13 months of the preceding inspection;
- 4) identify animals with official SFCP identification (as specified by program standards\*);
- 5) report as soon as discovered to the State or VS-WY office: a) scrapie suspect animals including any animals exhibiting signs consistent with scrapie so that they can be evaluated and/or tested; and b)

animals found dead at over 14 months of age so that if possible they can be sampled for scrapie testing.

6) allow State or Federal representatives to enter premises to carry out program procedures.

\*Animals required to be officially identified are: All sheep and goats

- All breeding sheep.
- All sheep over 18 months of age.
- All scrapie exposed, suspect, test positive and high-risk animals.
- Breeding goats except low-risk commercial goats.
- Animals for exhibition.

To obtain scrapie tags a producer needs to obtain a flock identification number and national premises identification number from the WY Livestock Board. USDA scrapie tags are provided free of charge with a choice of metal or plastic tags. Official tags may be purchased from approved tag companies. Owners/producers desiring to participate in the SFCP should be encouraged to contact the WY Livestock Board and VS-WY offices for information and guidelines.

#### 2005 Scrapie UMR

http://www.aphis.usda.gov/animal\_health/animal\_diseases/scrapie/downloads/umr\_scrapie.pdf 9CFR

http://www.gpo.gov/fdsys/pkg/CFR-2000-title9-vol1/content-detail.html

## **CATTLE BREED CODES**

AB	Abondance	DE	Devon	NM	Normande
AF	Africander	DF	Dutch Friesian	NR	Norwegian Red
AG	Angus	DJ	Danish Jersey	NS	Not Specified
AK	Ankina	DR	Dexter	OR	Romagnola
AL	Aldemeey	DS	South Devon	ОТ	Other
AM	Amerisax	DW	Danish Red & White	PA	Parthenais
AN	Aberdeen Angus	DX	Dairy Crossbred	PI	Piedmont
AR	Red Angus	ER	Eringer	PR	Pie Rouge
AW	Ankole Watusi	FA	Flamand	PS	Polled Shorthorn
AY	Ayrshire	FB	Belgium Friesian	ΡZ	Pinzgauer
BA	Barzona	FL	Fleckvieh	RA	Ranger
BB	Belgium Blue	FR	Fribourg	RB	Red Brangus
BC	Brockle Face	GD	Galloway (Dairy)	RD	Red Dane
BD	Blonde D'Auitaine	GR	Groninger	RE	Red
BE	Beefalo	GS	Gascone	RH	Red Holstein
BF	Beef Friesian	GU	Guernsey	RN	Roan (Blue or Red)
BG	Belted Galloway	GV	Gelbvieh	RO	Rotbunte
BH	Brahmental	HC	Hays Converter	RP	Red Poll
BK	Black	HE	Hereford	RWF	Red, White Face
BK BL	Black Brindle	HE HH	Hereford Horned Hereford	RWF SA	Red, White Face Salers
BL	Brindle Beef Master <b>Brangus</b>	нн	Horned Hereford	SA	Salers
BL BM	Brindle Beef Master	<b>нн</b> НО	Horned Hereford Holstein	SA SB	Salers Simbrah
BL BM <b>BN</b>	Brindle Beef Master <b>Brangus</b>	HH HO HP	Horned Hereford Holstein Hereford-Polled	SA SB SD	Salers Simbrah Shorthorn Dairy
BL BM <b>BN</b> BO	Brindle Beef Master <b>Brangus</b> Braford	HH HO HP HS	Horned Hereford Holstein Hereford-Polled Scotch Highland	SA SB SD SG	Salers Simbrah Shorthorn Dairy Santa Gertrudis
BL BM <b>BN</b> BO BR	Brindle Beef Master <b>Brangus</b> Braford Brahman	HH HO HP HS HY	Horned Hereford Holstein Hereford-Polled Scotch Highland Hybrid (Alberta)	SA SB SD SG SH	Salers Simbrah Shorthorn Dairy Santa Gertrudis Shorthorn Beef
BL BM BN BO BR BS	Brindle Beef Master <b>Brangus</b> Braford Brahman Brown Swiss	HH HO HP HS HY JE	Horned Hereford Holstein Hereford-Polled Scotch Highland Hybrid (Alberta) Jersey	SA SB SD SG SH SM	Salers Simbrah Shorthorn Dairy Santa Gertrudis Shorthorn Beef Simmental
BL BM BN BO BR BS BT	Brindle Beef Master <b>Brangus</b> Braford Brahman Brown Swiss Brahmanstein	HH HO HP HS HY JE KB	Horned Hereford Holstein Hereford-Polled Scotch Highland Hybrid (Alberta) Jersey Kobe (Wagyu)	SA SB SD SG SH SM SX	Salers Simbrah Shorthorn Dairy Santa Gertrudis Shorthorn Beef Simmental Susses
BL BM BO BR BS BT BU	Brindle Beef Master <b>Brangus</b> Braford Brahman Brown Swiss Brahmanstein Braunvieh	HH HO HP HS HY JE KB KE	Horned Hereford Holstein Hereford-Polled Scotch Highland Hybrid (Alberta) Jersey Kobe (Wagyu) Kerry	SA SD SG SH SM SX TA	Salers Simbrah Shorthorn Dairy Santa Gertrudis Shorthorn Beef Simmental Susses Tarentaise
BL BM BO BR BS BT BU BWF	Brindle Beef Master <b>Brangus</b> Braford Brahman Brown Swiss Brahmanstein Braunvieh Black, White Faced	HH HO HP HS HY JE KB KE KE	Horned Hereford Holstein Hereford-Polled Scotch Highland Hybrid (Alberta) Jersey Kobe (Wagyu) Kerry Limousin	SA SB SG SH SM SX TA TG	Salers Simbrah Shorthorn Dairy Santa Gertrudis Shorthorn Beef Simmental Susses Tarentaise Tasmanian Grey
BL BM BO BR BS BT BU BWF BX	Brindle Beef Master <b>Brangus</b> Braford Brahman Brown Swiss Brahmanstein Braunvieh Black, White Faced Beef Not Specified	HH HO HS HY JE KB KE LM LR	Horned Hereford Holstein Hereford-Polled Scotch Highland Hybrid (Alberta) Jersey Kobe (Wagyu) Kerry Limousin Lincoln Red	SA SD SG SH SM SX TA TG TL	Salers Simbrah Shorthorn Dairy Santa Gertrudis Shorthorn Beef Simmental Susses Tarentaise Tasmanian Grey <b>Texas Longhorn</b>
BL BM BO BR BS BT BU BWF BX CA	Brindle Beef Master <b>Brangus</b> Braford Brahman Brown Swiss Brahmanstein Braunvieh Black, White Faced Beef Not Specified Chianina	HH HO HP HS HY JE KB KE LR LR LU	Horned Hereford Holstein Hereford-Polled Scotch Highland Hybrid (Alberta) Jersey Kobe (Wagyu) Kerry Limousin Lincoln Red Luing	SA SD SG SH SM SX TA TG TG TL WB	Salers Simbrah Shorthorn Dairy Santa Gertrudis Shorthorn Beef Simmental Susses Tarentaise Tarentaise Tasmanian Grey <b>Texas Longhorn</b> Welsh Black
BL BM BO BR BS BT BU BWF BX CA CB CH CN	Brindle Beef Master <b>Brangus</b> Braford Brahman Brown Swiss Brahmanstein Braunvieh Black, White Faced Beef Not Specified Chianina Charbray Charolais Canadienne	HH HO HP HS HY JE KB KE LM LR LU MA	Horned Hereford Holstein Hereford-Polled Scotch Highland Hybrid (Alberta) Jersey Kobe (Wagyu) Kerry Limousin Lincoln Red Luing Maine Anjou	SA SB SG SH SM SM SX TA TG TL WB WH	Salers Simbrah Shorthorn Dairy Santa Gertrudis Shorthorn Beef Simmental Susses Tarentaise Tasmanian Grey <b>Texas Longhorn</b> Welsh Black White
BL BM BO BR BS BT BU BWF BX CA CB CH CN CN CO	Brindle Beef Master <b>Brangus</b> Braford Brahman Brown Swiss Brahmanstein Braunvieh Black, White Faced Beef Not Specified Chianina Charbray Charolais Canadienne <b>Corriente</b>	HH HO HS HY JE KB KE LM LR LU MA MG MK	Horned Hereford Holstein Hereford-Polled Scotch Highland Hybrid (Alberta) Jersey Kobe (Wagyu) Kerry Limousin Lincoln Red Luing Maine Anjou Maremmana Murray Gray Marky	SA SB SD SG SH SM SM SX TA TG TL WB WH WP WR XX	Salers Simbrah Shorthorn Dairy Santa Gertrudis Shorthorn Beef Simmental Susses Tarentaise Tasmanian Grey <b>Texas Longhorn</b> Welsh Black White White Park
BL BM BO BR BS BT BU BWF BX CA CB CH CN CN CS	Brindle Beef Master Brangus Braford Brahman Brown Swiss Brahmanstein Braunvieh Black, White Faced Beef Not Specified Chianina Charbray Charolais Canadienne Corriente Char-Swiss	HH HO HS HY JE KB KE LM LR LU MA ME MG MK MO	Horned Hereford Holstein Hereford-Polled Scotch Highland Hybrid (Alberta) Jersey Kobe (Wagyu) Kerry Limousin Lincoln Red Luing Maine Anjou Maremmana Murray Gray	SA SB SD SH SM SM SX TA TG TL WB WH WP WR	Salers Simbrah Shorthorn Dairy Santa Gertrudis Shorthorn Beef Simmental Susses Tarentaise Tasmanian Grey <b>Texas Longhorn</b> Welsh Black White White Park West Flemish Red
BL BM BO BR BS BT BU BWF BX CA CB CH CN CN CO	Brindle Beef Master <b>Brangus</b> Braford Brahman Brown Swiss Brahmanstein Braunvieh Black, White Faced Beef Not Specified Chianina Charbray Charolais Canadienne <b>Corriente</b>	HH HO HS HY JE KB KE LM LR LU MA MG MK	Horned Hereford Holstein Hereford-Polled Scotch Highland Hybrid (Alberta) Jersey Kobe (Wagyu) Kerry Limousin Lincoln Red Luing Maine Anjou Maremmana Murray Gray Marky	SA SB SD SG SH SM SM SX TA TG TL WB WH WP WR XX	Salers Simbrah Shorthorn Dairy Santa Gertrudis Shorthorn Beef Simmental Susses Tarentaise Tasmanian Grey <b>Texas Longhorn</b> Welsh Black White White Park West Flemish Red Crossbreds/Mixed

## STATE CODE NUMBERS (USDA)

11	Maine	56	South Carolina
12	New Hampshire	57	Georgia
13	Vermont	58	Florida
14	Massachusetts	59	Dominican Republic
15	Rhode Island	61	Kentucky
16	Connecticut	63	Tennessee
21	New York	64	Alabama
22	New Jersey	65	Mississippi
23	Pennsylvania	71	Arkansas
31	Ohio	72	Louisiana
32	Indiana	73	Oklahoma
33	Illinois	74	Texas
34	Michigan	81	Montana
35	Wisconsin	82	Idaho
41	Minnesota	83	Wyoming
42	lowa	84	Colorado
43	Missouri	85	New Mexico
45	North Dakota	86	Arizona
46	South Dakota	87	Utah
47	Nebraska	88	Nevada
48	Kansas	91	Washington
50	Delaware	92	Oregon
51	Maryland	93	California
52	Virginia	94	Puerto Rico
54	West Virginia	95	Hawaii
55	North Carolina	96	Alaska

# INTERSTATE LIVESTOCK MOVEMENT REQUIREMENTS – STATE OF DESTINATION CONTACT INFORMATION

To locate import regulations for a particular state:

http://www.aphis.usda.gov/import export/animals/animal import/animal imports states.shtml

STATE	PHONE	PERMIT LINE	FAX	BRAND DEPT	WEBSITE/EMAIL
Alabama	334-240-7253		334-240-		www.agi.state.al.us/state_veterinarian
			7198		stvet@agi.alabama.gov
Alaska	907-375-8200		907-929-		www.dec.state.ak.us/eh/vet/
			7335		bob.gerlach@alaska.gov
Arizona	602-542-4373	602-542-4293	602-542-	602-542-	www.azda.gov/ASD/asd.htm
			4290	6406	jhunt@azda.gov
Arkansas	501-907-2400		501-907-		www.arlpc.org
			2425		info@arlpc.org
California	916-900-5002	916-651-6278	916-900-	916-654-	www.cdfa.ca.gov/ahfss/Animal_Health
			5333	0889	ahbfeedback@cdfa.ca.gov
Colorado	303-239-4161	303-869-9130	303-466-	303-294-	http://www.colorado.gov/ag/animals.
		(business hours)	8515	0895	Afterhours online permitting system:
					http://www.ag.state.co.us/OPS/Login.aspx
					keith.roehr@ag.state.co.us
Connecticut	860-713-2504		860-713-		www.ct.gov/doag (click "Animals" on left)
			2514		ctdeptag@ct.gov
Delaware	302-739-4811		302-697-		www.dda.delaware.gov
	800-282-8685		4451		heather.hirst@state.de.us
Florida	850-410-0900	352-313-3060	850-410-	850-410-	http://www.freshfromflorida.com/ai/
			0957	0945	thomas.holt@freshfromflorida.com
Georgia	404-656-3671	404-656-3667	404-657-		www.agr.georgia.gov (Divisions -> Animal
			1357		Industry Division -> Animal Health)
					robert.cobb@agr.georgia.gov
Guam	671-735-3988		671-734-		
			6569		
Hawaii	Livestock: 808-	Animal quarantine:	808-483-		http://hawaii.gov/hdoa/Info/doa_importi
	843-7113 Pets:	808-843-7151	7110		ng
	808-843-7100			_	hdoa.info@hawaii.gov
Idaho	208-373-1620		208-334-	208-884-	http://www.agri.state.id.us
	208-332-8540		4062	7070	animal_info@agri.idaho.gov
Illinois	217-782-4944		217-558-		www.agr.state.il.us/AnimalHW
			6033		mark.ernst@illinois.gov
Indiana	317-544-2400	317-544-2387			http://www.in.gov/boah/
_					animalhealth@boah.state.in.us
lowa	515-281-5305	515-281-5547	515-281-	515-281-	www.iowaagriculture.gov/animalIndustry.
			4282	3545	asp
					animalIndustry@iowaAgriculture.gov
Kansas	785-564-6700		785-296-	785-564-	http://www.kansas.gov/kahd/
	785-296-3556		1765	6609	wbrown@kahd.ks.gov
Kentucky	502-573-0282		502-573-		www.kyagr.com/statevet
			1020		robert.stout@ky.gov
					agr.cvi@ky.gov

STATE	PHONE	PERMIT LINE	FAX	BRAND	WEBSITE/EMAIL
				DEPT	
Louisiana	225-925-3980		225-925-		www.ldaf.state.la.us (Offices -> Animal
			4103		Health & Food Safety)
					animalhealth@ldaf.state.la.us
Maine	207-287-7615	207-287-3701	207-287-		www.maine.gov/agriculture/ahi/
			7548		melissa.freeman@maine.gov
Maryland	410-841-5810	1-800-492-5590	410-841-		www.mda.state.md.us/animal_health
			5999		animalhealth@mda.state.md.us
Massachus	617-626-1795	Cattle: 617-626-	617-626-		www.mass.gov/agr/animalhealth
etts		1810, Swine: 617-	1850		Michael.Cahill@state.ma.us
		626-1797, Poultry:			
		617-626-1796			
Michigan	517-373-1077		517-241-		www.michigan.gov/mda
			4502		HalsteadS@michigan.gov
Minnesota	651-296-2942	651-201-6832	651-296-	651-201-	www.bah.state.mn.us
	800-627-3529		7417	6806	bill.hartmann@bah.state.mn.us
Mississippi	601-359-1170		601-359-	601-359-	www.mbah.state.ms.us (Regulations ->
			1177	1101	Entry Requirements)
					jimw@mdac.state.ms.us
Missouri	573-751-3377	573-751-4359	573-751-	573-751-	www.mda.mo.gov/animals
			6919	5608	Animal.Health@mda.mo.gov
Montana	406-444-2043	406-444-2976	406-444-	406-444-	www.liv.mt.gov/liv/AH/index.asp
			1929	2045	livemail@mt.gov
Nebraska	402-471-2351		402-471-	308-763-	www.agr.state.ne.us
			6893	2930	dennis.hughes@nebraska.gov
Nevada	775-353-3755	775-353-3718	775-353-	775-738-	http://agri.nv.gov/index_Animal2.htm
••			3659	8076	plarussa@agri.state.nv.us
New	603-271-2404		603-271-		www.nh.gov/agric/divisions/animal_indus
Hampshire			1109		try/
					cheisler@agr.state.nh.us
New	609-292-3965		609-633-		www.state.nj.us/agriculture/divisions/ah/
Jersey			2550		nancy.halpern@ag.state.nj.us
New	505-841-6161	505-263-6406	505-841-		www.nmlbonline.com/
Mexico	800-432-6889		6160		Dave.Fly@state.nm.us
New York	518-457-3502	518-457-3971	518-485-		www.agmkt.state.ny.us/Al/AlHome.html
			0839		dai@agmkt.state.ny.us
North	919-733-3419	919-733-3410	919-733-		www.ncagr.gov/vet/
Carolina			0490	701 000	joe.web@ncagr.gov
North	701-328-2655	After Hours:	701-328-	701-223-	www.agdepartment.com/Programs/Livest
Dakota	800-242-7535	701-220-5194	4567	2522	ock/BOAH/BOAH.html
01.		701-220-0092	64.4 700		ndda@nd.gov
Ohio	614-728-6220		614-728-		www.agri.ohio.gov/animal/
			6310		animal@agri.ohio.gov
Oklahoma	405-522-6131	405-522-6141	405-522-		www.oda.state.ok.us/ais/
			0756		michelle.boren@oda.state.ok.us
Oregon	503-986-4681	503-986-4680	503-986-	503-986-	www.oregon.gov/ODA/AHID/
	1	1	4734	4681	ahid-office-manager@oda.state.or.us

STATE	PHONE	PERMIT LINE	FAX	BRAND DEPT	WEBSITE/EMAIL
Pennsylva nia	717-772-2852		717-787- 1868		www.agriculture.state.pa.us (Bureaus, Commissions & Councils -> Bureau of Animal Health & Diagnostic Services) RA-ahds@state.pa.us
Puerto Rico	787-796-1650		787-796- 5873		hjdiaz_veterinaria@yahoo.com
Rhode Island	401-222-2781		401-222- 6047		www.dem.ri.gov/programs/bnatres/agricu lt/animal.htm scott.marshall@dem.ri.gov
South Carolina	803-788-2260	803-726-7805	803-736- 0885		www.clemson.edu/public/lph/ bparr@clemson.edu
South Dakota	605-773-3321		605-773- 5459	605-773- 3324	www.state.sd.us/aib aibmail@state.sd.us
Tennessee	615-837-5120		615-837- 5250		www.tennessee.gov/agriculture/regulator y/ animals.html charles.hatcher@TN.gov
Texas	512-719-0700 800-550-8242	512-719-0777	512-719- 0719		www.tahc.state.tx.us/ execdir@tahc.state.tx.us
Utah	801-538-7162	801-538-7164 After hours: 435-528-5368	801-538- 7169	801-538- 7166	http://ag.utah.gov/divisions/animal/healt h/ UDAF-StateVets@utah.gov
Vermont	802-828-2421		802-828- 5983		www.vermontagriculture.com/fscp/animal Health/ stephanie.parks@state.vt.us
Virgin Islands	340-778-0997		340-778- 7977		
Virginia	804-786-2483		804-371- 2380		www.vdacs.virginia.gov/animals charles.broaddus@vdacs.virginia.gov
Washington	360-902-1878		360-902- 2087	360-902- 1855	http://agr.wa.gov/FoodAnimal/AnimalHea lth ahealth@agr.wa.gov
West Virginia	304-558-2214		304-558- 2231		www.wvagriculture.org (Click Animal Health on left) jplumley@ag.state.wv.us
Wisconsin	608-224-5012	608-224-4874	608-224- 4871	608-224- 4889	http://datcp.wi.gov/Animals/Animal_Mov ement/ DATCPAnimalImports@Wisconsin.gov
Wyoming	307-777-7515	307-777-3660 307-777-7517	307-777- 6561	307-777- 6439	http://wlsb.state.wy.us/

#### PUBLIC HEALTH & ZOONOTIC DISEASE PLAGUE IN WYOMING AND REIMBURSEMENT

Recently released coyote plague serosurvey results from USDA/APHIS/Wildlife Services serve as a reminder that plague is present throughout much of Wyoming. Serosurvey results from 2005 to 2008 showed that the counties in the Big Horn Basin had prevalence figures in the 22 to 40 percent range. In Washakie County, 36 out of 91 covotes tested positive for plague. Of the six human plague cases that have occurred in Wyoming since the late 1970s, two of those cases have been in Washakie County. Plague has been documented in animals in every county in the state. Veterinarians and veterinary clinic staff throughout Wyoming are reminded to take precautions to reduce their risk of infection when working around a suspect plague case. These precautions can include wearing gloves and a mask, minimizing the number of personnel in contact with the animal, and confirming suspect cases by submitting specimens to WSVL. In addition, if an animal is confirmed to have plague, individuals should contact their health care provider to let them know of the potential exposure so an assessment can be made on the need for antimicrobial therapy. The Wyoming Department of Health should also be contacted by calling their 24/7 telephone response line at 1-888-996-9104.

The Wyoming Department of Health now has funds available to reimburse veterinarians for costs related to plague (and tularemia) diagnostic testing at WSVL. Shipping costs can also be reimbursed. The method for reimbursement is the same as that for rabies specimen shipping. To obtain reimbursement, veterinarians can mail an original receipt to the State Public Health Veterinarian at the address below. Shipping can be by USPS, UPS, Fed Ex or any other legitimate shipping vendor. Packaging and shipping of specimens should follow Wyoming State Veterinary Laboratory Guidelines that are posted on their website at <a href="http://wyovet.uwyo.edu/Samples.asp">http://wyovet.uwyo.edu/Samples.asp</a> or can be obtained from the Laboratory.

Karl Musgrave, DVM, MPH State Public Health Veterinarian Wyoming Department of Health 6101 Yellowstone Road, Suite 510 Cheyenne, WY 82002 <u>karl.musgrave@health.wyo.gov</u> Office: 307-777-5825 Fax:307-777-5402

#### **REIMBURSEMENT FOR SHIPMENT OF RABIES SPECIMEN**

The Wyoming Department of Health (WDH) has made available funds to pay for shipping of rabies specimens for testing at WSVL. Funds were allocated for this purpose after several recent incidents where veterinarians were unable to charge animal owners for shipping of heads for testing. The veterinarians paid for shipping out of their own pocket. The WDH wants to ensure that shipping costs are not a barrier to rabies testing. Also, WSVL does not charge for rabies testing in order to encouraging testing.

To obtain reimbursement for shipping charges, Veterinarians can mail an original receipt to the State Public Health Veterinarian at the address below. Shipping can be by USPS, UPS, Fed Ex or any other legitimate shipping vendor.

Packaging and shipping of specimens should follow Wyoming State Veterinary Laboratory Guidelines that are posted on their website at <u>http://wyovet.uwyo.edu/Samples.asp</u> or can be obtained by calling 307-766-9925. Free shipping containers can also be obtained from the Laboratory

This program is voluntary. If veterinarians want to continue to pay for shipping costs themselves or charge the customer, they are still free to do so.

Karl Musgrave, DVM, MPH State Public Health Veterinarian Wyoming Department of Health 6101 Yellowstone Road, Suite 510 Cheyenne, WY 82002 Karl.Musgrave@health.wyo.gov Office: 307-777-5825 Cell:307-421-8591 Fax:307-777-5402

## REGIONAL VETERINARY COORDINATORS and Animal Disaster Preparedness

The Regional Veterinary Coordinators (RVCs) work as volunteers in their seven regions to report zoonotic diseases and other adverse health events in animals that could impact public health. The reporting of confirmed or suspected animal cases involving a potential agent of bioterrorism is strongly encouraged. Other adverse health events reported thorough the surveillance system include environmental exposures, poisonings, undiagnosed illness syndromes, wild animal die-offs, and injuries. Information collected by the RVCs is reported to the state public health veterinarian and staff who compile this information into weekly, monthly and yearly summaries. The summaries are widely distributed throughout the state and are also available at <a href="http://wdh.state.wy.us/sho/hazards/wrvc.html">http://wdh.state.wy.us/sho/hazards/wrvc.html</a>.

From January of 2008 through December of 2012, a total of 5,119 reports were received through the surveillance program. An average of 33 entities reported information each week. Reporting entities can include but is not limited to: veterinary clinics, laboratories, animal control or law enforcement agencies, physicians and other healthcare providers. A majority (3288; 64%) of the reports involved animal bites and other potential rabies exposures to humans. Also commonly reported were animal cases (and human cases where an animal was the likely source) of campylobacter (263; 5%) and salmonella (126; 2.5%). Cases of giardia (128; 2.5%) and other internal zoonotic parasites (180; 3.5%) in animals were also reported. Reports of confirmed or suspected animal cases involving a potential bioterrorism agent included cases of anthrax (cattle, horse, moose), plague (bobcats, cats, coyotes, dogs, mountain lions, rabbits), brucellosis (cattle, dogs, elk, sheep), botulism (dog, horse, pheasants), Q fever (goats, sheep), and tularemia (beaver, bobcat, cats, rabbits).

County Veterinarians, as well as the RVCs, work as volunteers to help coordinate local planning for animal disasters where there may be public health implications. Some of the recent preparedness activities have included helping a county develop plans for a mobile animal rescue and shelter system. The Wyoming Veterinary Reserve Corps includes RVCs, County Veterinarians and other volunteer veterinarians. The Corps can be called upon to assist in a disaster response where there is animal involvement. There are currently 55 veterinarians in the Wyoming Veterinary Reserve Corps.



# **Regional Veterinary Coordinator Map**

# Indicates Location of Regional Point of Contact

## **RVC Contact Information**

State Public Health Veterinarian **Karl Musgrave** 6101 Yellowstone Road Cheyenne, WY 82002 (307)777-5825 <u>Karl.musgrave@health.wyo.gov</u>

Region 1 **Mathew J. Cherni, DVM** PO Box 996 Ranchester, WY 82839 (307)655-9395 (307)751-7882 Cell <u>mjcdvm@gmail.com</u>

Region 2 **Richard Schwahn, DVM** 751 West 58<sup>th</sup> Street Casper, WY 82601 (307)234-7333 (307)259-4083 Cell <u>drschwahn@hotmail.com</u>

Region 3 David Evertson, DVM 830 Skyline Road Laramie, WY 82070 (307)745-7431 davidrevertson@aol.com Region 4 J. Paul Jensen, DVM 253 Southbrook Drive PO Box 301 Thayne, WY 83127 (307)883-0993 (307)654-1651 cell (307)389-3496 cell Dr3pin@silverstar.com

Region 5 James T. Summers, DVM 50 Dutch Ed Lane Lander, WY 82520 (307)322-2228 (307)349-2012 cell (307)349-1226 cell jimsummers@wyoming.com

Region 6 **Timothy J. Graham, DVM** 907 South 9th Basin, WY 82410 (307)568-2967 (307)272-5097 cell (307)272-9488 cell

Region 7 Gary Norwood, DVM 501 E Riding Club Road Cheyenne, WY 82009 (307)634-7255 Office (307)778 4946 Fax (307)631-7242 Cell (307)635-0041 Home fvcdvm@aol.com

#### Wyoming County Veterinarians

In 2006, Public Law 109-308 was signed by President George W Bush. This law requires Counties to accommodate pets and service animals in their plans for evacuating residents facing disasters. In 2007, a volunteer County Veterinarian was recruited from each County in Wyoming to assist local officials in development and implementation of these plans. Although unpaid, County Veterinarians may receive training on issues related to pet evacuation/sheltering and veterinary disaster response.

Albany County - Vacant

Dr. Marshall Kohr Campbell County 200 E Lakeway Dr., Gillette, WY 82718 (307) 682-1507 Work (307) 682-6552 Fax kohr@amcofwyoming.com

Dr. Kenzie Mares Converse County PO Box 125, Douglas, WY 82633 (307) 358-3231 Work (307) 358-3275 Fax <u>mares@vcn.com</u>

Dr. Jake Hall Fremont County PO Box 624, Lander, WY 82520 (307) 349-5614 Work (307) 349-5512 Fax bigcowboyjake@hotmail.com

Dr. Jane Undem Big Horn County 1220 Road 11, Lovell, WY 82431 (307)548-2452 Work (307)548-2452 Fax Blue2columbine@live.com

Dr. Bill Williams Hot Springs County PO Box 1191, Thermopolis, WY 82443 307/864.5553 Work 307/864.4299 Fax hsvcpc@rtconnect.net

Dr. Fred Emerich Laramie County PO box 903 Cheyenne, WY 82003 307/634-8783 Fred.emerich@wyoming.com Dr Lisa Pachie Lincoln County PO Box 777, Thayne, WY 83127 (307)8832-4758 Work (307)883-4757 Fax Lahofmann@earthlink.net

Natrona County – Vacant

Dr. Alice Chadwick Park County PO Box 72, Cody, WY 82414 (307) 527-7213 Work (307) 527-7213 Fax cvh@cowboystate.net

Dr. Jennifer Gage Sheridan County 1425 Weeping Willow Lane Sheridan, WY 82801 (307) 752-8432 Work gagevet@wbaccess.net

Dr. Paul Zancanella Sweetwater County 1801 Yellowstone Rd, Rock Springs, WY 82901 (307)382-6698 Work (307) 382-3249 Fax paulzanc@wyoming.com

Dr. Teresa Bessler Johnson County 120 US Hiway 16 East Buffalo, WY 82834 (307)684-2851 Work (307)684-5773 Fax Dr Tina Gertsch Lincoln County PO Box 3402, Alpine, WY 83128 (307)654-9990 Work (307)654-9991 Fax <u>drtina@alpinevetwyo.com</u>

Dr. Leonard Wilford Lincoln County PO Box 1216, Afton, WY 80211 (307)885-4362 Work (307)885-1360 Fax <u>senordoc@svwy.net</u>

Dr. George Harty Niobrara County PO Box 937, Lusk, WY 82225 (307)334-2361 Work (307) 334-3246 Fax <u>silvercliffvet@hotmail.com</u>

Dr. Daniel Harnish Platte County PO Box 124 Wheatland, WY 82201 (307) 322-3751 Work (307) 322-1860 Fax (307) 241-0011 Cell

Dr. Susie Blaha Sublette County PO Box 94, Boulder, WY 82923 (307) 537-5256 Work (307) 537-5286 Fax <u>sblaha@wyoming.com</u>

Dr. Warner McFarland Carbon County PO Box 1469 Rawlins, WY 82301 (307) 324-5635 Work (307) 324-5632 Fax (307) 320-8019 Cell Dr. Warren Crawford Crook County Highway 116, PO Box 767 Sundance, WY 82729 (307) 283-2115 (307) 283-2115 Fax <u>crookcovet@gmail.com</u>

Dr. Brent Kaufman Goshen County 4548 US Highway 26/85 Torrington, WY 82240 (307) 532-4195 Work (307) 532-4156 Fax Brent.kaufman@yahoo.com

Dr. Dan Forman Teton County PO Box 1161 Jackson, WY 83001 (307) 733-1606 Work (307) 739-9515 Fax (307) 690-2115 Cell danmjjmatt@aol.com

Dr. David Asay Washakie County PO Box 16 Worland, WY 82401 (307) 347-2794 Work (307) 347-3144 Fax (307) 388-2794 Cell

Dr. Dan Miller Washakie County PO Box 442 Worland, WY 82401 (307) 347-2781 Work (307) 347-4833 Fax Danm@rtconnect.net

Weston County -Vacant

## NAHERC (National Animal Health Emergency Response Corps)

When an animal health emergency occurs, an immediate response is necessary to protect both animals and people. The USDA, APHIS will look to many sources to obtain veterinary personnel to help meet critical staffing needs during such an emergency.

In 2001, APHIS established the National Animal Health Emergency Response Corps (NAHERC) to respond to exotic disease outbreaks and other disasters that affect livestock, poultry, companion animals, and wildlife. More veterinarians are urgently needed to assure a decisive response to any potential animal health crises. More information is available at the NAHERC web site:

http://www.aphis.usda.gov/animal\_health/e mergency\_management/naherc.shtml

Veterinarians with a valid US veterinary diploma from an accredited program and Animal Health Technicians (AHTs) with a diploma and/or equivalent experience are eligible to apply. Applications are available online. Go to <u>http://www.usajobs.gov</u> and, under "Search Jobs," enter the keyword "NAHERC". Select either Veterinarian or AHT job announcement. Follow instructions and enter a short resume. Fax or mail a copy of your credentials to the address provided. For more details or assistance, contact the NAHERC Coordinator at <u>NAHERC@aphis.usda.gov</u> or (301)734-8073.

Tours are typically 21-30 days long. During this time you will become a temporary USDA-APHIS employee. Veterinarians will have the rights and benefits of a GS11 Step 1 Federal employee. AHTs will be paid at the GS7 Step 1 level. You have the right to refuse any assignment. For more salary details visit: <u>http://www.opm.gov/oca/11tables/html/gs.a</u> <u>SP</u>

More recently, training in Incident Command (ICS) and other emergency response protocols has been developed. These classes may be taken at: <u>https://naherc.sws.iastate.edu/</u>