


Effective disposal of animal carcasses and associated materials is a critical component of a successful response during an animal health emergency, such as a major disease outbreak or a foreign animal disease (FAD). During an animal health emergency, disposal measures are implemented to prevent the introduction of or mitigate the spread of the pathogen through the elimination of infected, or potentially infected, animal carcasses and associated materials. Disposal also serves to remove potentially contaminated feed or food products from the animal feed and human food supply, protect the nation's agricultural and national economy, and also - if the disease is zoonotic, safeguard public health. This presentation describes specific methods including thermal disposal, and novel methods such as alkaline hydrolysis, anaerobic digestion, gasification, and plasma vitrification. [This information was derived from the Foreign Animal Disease Preparedness and Response (FAD PReP)/National Animal Health Emergency Management System (NAHEMS) Guidelines: Disposal (2012)].

This section describes thermal disposal methods, such as fixed-facility incineration, open-air/uncontrolled burning, and air-curtain incineration.



Thermal Methods Overview

S

Т

i

d

е

3

High-temperature combustion

 Diesel fuel, propane, furnace, waste oils
 Do NOT use gasoline

 Transmissible Spongiform

Encephalopathy (TSE) agents

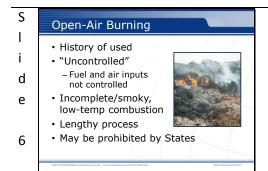
- Higher temperatures (1830°F) ideal

rendered non-infectious by – Minimum 1560°F for 15 minutes Thermal methods use high-temperature combustion to destroy animal carcasses, associated animal materials, as well as most pathogens. Incineration is a method that has been used historically as a disposal option and continues to be utilized in some circumstances. Various fuel sources are used to start and accelerate combustion and include diesel fuel, propane, and furnace or waste oils. Gasoline or other highly explosive accelerants should not be used. To effectively render Transmissible Spongiform Encephalopathy (TSE) agents noninfectious, materials must be subjected to very high temperatures - at least 1,560° Fahrenheit (850° Celsius) for at least 15 minutes. If possible, a higher temperature of 1,830° F (1000° C) should be reached.



Fixed-facility incineration takes place in a completely contained environment and is usually highly controlled. Fixed-facility incinerators are typically fueled by diesel, natural gas, or propane and have emission control devices installed as part of an environmental protection plan. This method can be highly efficient and produces little residue as carcasses and associated materials are reduced to inert ash, which is usually acceptable for landfill disposal. The type of species has a large influence on the speed at which carcasses are incinerated; the greater the percentage of animal fat, the more efficient the carcass will burn. Swine burn more quickly than other species. This incineration method has been successfully used in the United Kingdom (UK) to dispose of Bovine Spongiform Encephalopathy (BSE) infected cattle. [*This is a photo of a fixed-facility incinerator. Photo source: Iowa State University Veterinary Diagnostics and Production Animal Medicine*]





Open-Air Burning

S

T

i

d

е

7

S

T

i

d

е

8

- Negative public perception
- Use isolated areas
- Use trained personnel
 Involve fire authorities
- Open fields, pyres
- Combustible materials
- Hay, straw, dry timbers
- Ash disposal / pathogen escape

Air-Curtain Incineration

- Combination of forced air and fuel used to burn carcasses or waste

 Increased temperature
- Accelerated combustion (up to 6x faster than open-air burning)
- Fan/manifold delivers high-velocity air into metal box or burn pit
- Mobile or fixed technology

Air–curtain incineration combines forced air and fuel (such as wood, coal or diesel) to increase the temperature and accelerate combustion to burn carcasses and/or associated materials. It burns materials outside, but can be up to six times faster than open-air burning. Large-capacity fans (manifolds) driven by diesel engines deliver the high-velocity air down into either a metal refractory box or burn pit (trench). The use of metal refractory boxes is particularly useful when soil type makes trench digging difficult or when higher water tables are an issue. This method may be either a mobile technology or fixed technology. Resources associated with using air-curtain incineration are generally portable. Transportation and placement would be limited by terrain or other environmentally limiting factors.

Disposal – Thermal Disposal & Other Methods

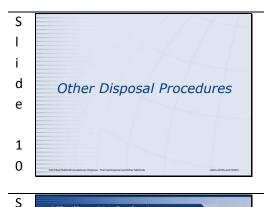
Large scale animal production facilities as well as veterinary schools and diagnostic laboratories may have on-site incinerators. However, it is unlikely that private incinerator facilities would have sufficient continuous capacity to handle large emergency losses. The concept of incinerating carcasses in large incinerators for hazardous waste, municipal solid waste, and in power plants has also been suggested. However, large-scale whole-carcass disposal would be problematic given the batch-feed requirements at most biological waste incineration plants. Animal carcasses may be refused due to a low heating value and high water content, which requires substantial addition of fuel to maintain an appropriate temperature for incineration. Additional issues in accepting pathological waste include lack of capacity to dispose of the additional waste and problems with acceptability of processing pathological wastes.

Historically, open-air or uncontrolled burning has been used to thermally destroy animal carcasses and associated materials during animal health crises. Open-air burning may be termed "uncontrolled" burning because it has the least opportunity for inputs to be monitored. Because neither the fuel nor air inputs can be controlled, the result of open-air burning is often an incomplete and relatively low-temperature combustion. Open-air burning can emit smoke, odors, hydrocarbons, heavy metals and metal salts, fuel specific chemicals, nitrous particles, sulfur dioxide, nitrogen dioxide, dioxins and other pollutants into the air. Many states allow for incineration of carcasses on-farm but specifically prohibit burning them in the open. Open-air burning is the most lengthy of all incineration processes. As with fixed-facility incineration, the type of species burned influences the length of time. [*This photo shows a burning pyre. Photo source: Dennis Darnell, USDA*]

Public perception of open-air burning is overwhelmingly negative. Open-air burning should be conducted far away from the public by properly trained and credentialed personnel with input from local fire authority. If environmental regulations permit, carcasses can be burned in open fields, on combustible heaps called pyres, or with other burning techniques that are unassisted by incineration equipment. To promote thermal production, combustible materials such as hay, straw, dry timbers, and usually some type of diesel or other fuel may be added to the pyre. The volume of ash generated by open-air burning can be significant and must also disposed of. Temperatures in the burn may not be consistent, so pathogens may not be inactivated and could be dispersed in smoke particles.



Air-curtain systems vary in size according to the carcass mass to be incinerated. The incinerator can produce significant noise and should be located away from residential centers and the general public to avoid producing a noise nuisance. This process is extremely fuel-intensive. Dry wood or coal for fuel is essential for air curtain incineration and plays a critical role in ensuring a proper air/fuel mixture. Diesel may also be used to fuel the fire as well as the air-curtain fan. Speed of throughput depends on the manufacturer, design, and management of the aircurtain system. Air-curtain incineration, like other combustion processes, yields ash. [This is an image of burning waste material using an air-curtain incinerator. High velocity air flow comes from the fan at the left of the photo. Photo source: Norman Fuhrmann, Air Burners, LLC]



This section describes novel disposal methods such as alkaline hydrolysis, lactic acid fermentation, gasification, and in situ plasma vitrification. Currently, these disposal options are expensive and are typically used only by highly specialized operations such as veterinary schools or large research facilities. They are typically sized for routine operations rather than emergencies.

Alkaline Hydrolysis

T

i

d

е

1

1

S

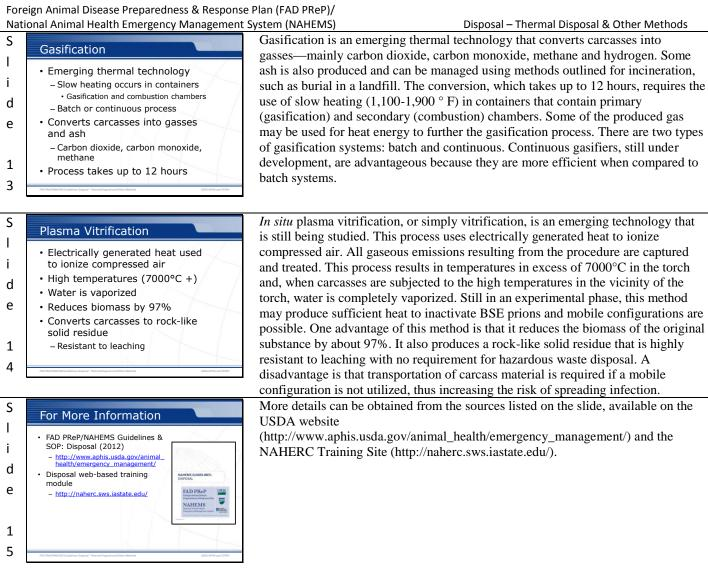
- Process - High temperatures (steam heat), pressure, and pH (strong base) Solid by-products and sterile aqueous solution produced
- On-site or fixed location · Low carcass capacity, but effective
- against pathogens such as TSEs


Anaerobic Digestion

I	Lactic acid fermentation
i	 Ground carcasses mixed with lactic acid bacteria and fermentable carbohydrates
d	– Produces water, methane, CO ₂
е	 Does not inactivate prions Process takes 7-10 days
1	 Produces odors, store in sealed and controlled-vented containers
2	TAD PRoPARATIONS Guideline: Disoreal - Thermal Disoreal and Other Methods. USA APR5 and CPS

Alkaline hydrolysis uses high temperature (such as steam heat), pressure and pH (usually strong base like potassium hydroxide or sodium hydroxide) to process carcasses and associated materials. Using this technology, solid by-products and a sterile aqueous solution are the products of the conversion of lipids, proteins, and nucleic acids. This technology can take place on-site or at a fixed-facility. Alkaline hydrolysis is limited by low carcass material capacity, and is also time consuming, requiring at least 3 hours to kill microbial pathogens and 6-8 hours to deactivate transmissible spongiform encephalopathy (TSE) prions. However, because it is one of only a few technologies that can inactivate prions, it remains a viable disposal method. Alkaline hydrolysis also results in significant quantities of potentially hazardous liquid waste.

Lactic acid fermentation is a type of anaerobic carcass digestion that reduces carcasses mainly to water, methane, and carbon dioxide. Ground carcasses and associated materials are mixed in fermenting tanks with lactic acid bacteria and fermentable carbohydrates such as whey, corn, or sucrose. This process produces lactic acid as well as odors from ammonia, carbon dioxide and other organic smells. To reduce odors, digested carcass material should be stored in sealed and controlled-vented containers. The process may take 7-10 days to complete. Once the carcass material has undergone sufficient fermentation, the material may be stored in sealed and controlled-vented vats and transported to a rendering facility. This process does not inactivate prions, but is effective against viruses and bacterial diseases.





This slide acknowledges the authors and those who made a significant contribution to the content of the FAD PReP/NAHEMS Guidelines: Disposal document. Please see the Guidelines document for others who also provided additional assistance with content development.

