

# New Rule Rollout: Contingency Planning April 6, 2022

Docket: APHIS-2019-0001: Animal Welfare Act Handling of Animals, Contingency Plans Effective December 3, 2021







## **Objectives**

Background

Requirements







What is Contingency Planning?

Planning to account for adverse, emergencies, and unexpected events





## What is Contingency Planning?

**Backup Planning** 

**Emergency Planning** 

**Adverse Event Planning** 

**Disaster Planning** 


Disaster Management

Resiliency Planning

Example: School building fire safety planning



## Hurricane Katrina (2005)







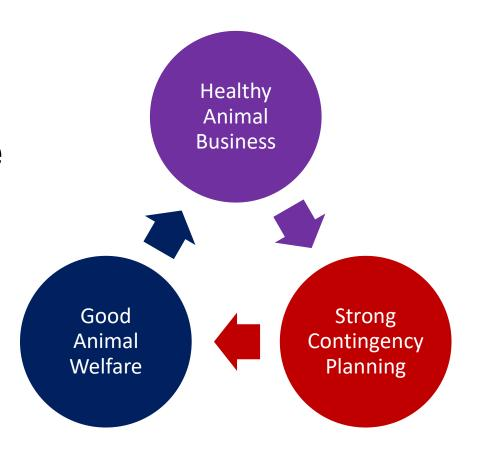






## Background

Better planning for emergencies, adverse events, or disasters safeguards the health and welfare of the animals.





## **Milestones**

7/13/2013: Stay imposed to further study the rule impact
6/1/2018: APHIS issued *de minimis* exemptions to address stay concerns
7/25 to 8/24/2021: Proposal to lift the stay (60-day public comment)
01/03/2022: Final rule in effect
07/05/2022: Facilities are to have plan

## **Objectives**

Background

Requirements







§ 2.134 and § 2.38(I) Contingency planning

Provide for the humane care of their animals in the event of an emergency or disaster (one which could reasonably be anticipated and expected to be detrimental to good health and well-being)





## § 2.102 Holding facility

The other person or premises must either be directly included in the dealer's or exhibitor's contingency plan required under § 2.134 or must develop its own contingency plan in accordance with § 2.134



## Rule Summary, Part 1

Contingency Plans to be in place on 7/5/2022 (within 180 days of the final rule going into effect)

### Plan must:

- Identify when the plan is put into action (when),
- Outline the specific tasks to be carried out (what),
- Identify a chain of command and responsibility for the tasks (who),
- Address materials, resources, and training needed (how).



## Rule Summary, Part 2

- Plan is available for inspection (plans go with traveling entities),
- Entities review plan annually, and document review and interim modifications,
- Optional form APHIS 7093,
- Training must be provided to personnel within 60 days of the plan being put in place.



## Planning Must Answer the 4 Questions

Identify situations the licensee or registrant might experience that would trigger the need for the measures identificant according to be put into action including, but not limited to, emergencies such as electrical outages, faulty HVAC systems, fires, mechanical breakdowns, and animal escapes, as well as natural disasters most likely to be experienced;

natural disasters most likely to be experienced;

Outline specific tasks required to be experienced out in response to the identified emergencies or disasters including, but not limited to, detailed animal evacuation instructions or shelter-in-place instructions and provisions for providing backup sources of food and water as well as sanitation, ventilation, bedding, veterinary care, etc.;

Identify a chain of command and who (by name or by position title) will be responsible for fulfilling these tasks; and

Address how response and recovery will be handled in terms of materials, resources, and training needed. (from § 2.134)




When?

§ 2.134(a)(1) and § 2.38(l)(1)(i) Identify situations the licensee or many might experience that would trigger the need for the measures in a contingency plan to be put into action including, but not emergencies such as electrical outages, faulty HVAC systems, mechanical breakdowns, and animal escapes, as well as natural disastrs most likely to be experienced;



What?

§ 2.134 (a)(2) and § 2.38(I)(1)(ii) Outline specific tasks required to be out in response to the identified emergencies or disasters, but not limited to, detailed animal evacuation instructions or place instructions and provisions for providing backup sources and water as well as sanitation, ventilation, bedding, veterinary



§ 2.134 (a)(3) and § 2.38(I)(1)(iii) Identify a chain of command and who



How will you do it successfully?

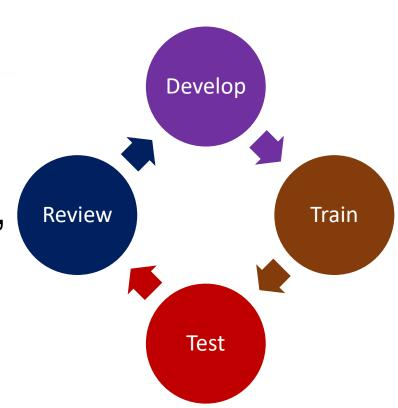
§ 2.134 (a)(4) and § 2.38(I)(1)(iv) Address how response and recovery will be hardled in terms of materials, resources, and training needed.






A plan is a living document

It changes as your animals, staff, and vendors change





## Training on roles and responsibilities



All personnel on board up to 30 days (8/4/22) of plan being in place must be trained within 60 days (9/3/22) of plan being in place



## Optional Form APHIS 7093

Ì	SECTION I. ESTABLISHMENT OF CONTINGENCY PLANNING PROGRAM		
	LICENSEE/REGISTRANT NAME	6. SITE NUMBER	
	2. BUSINESS NAME		
1	USDA LICENSE/REGISTRATION NUMBER	7. HOME TELEPHONE	
	STREET MAILING ADDRESS	8. BUSINESS TELEPHONE	
	5. CITY, STATE, AND ZIP CODE	9. EMAIL ADDRESS	





#### SECTION II. MAINTENANCE OF PROGRAM

Facilities must develop, document, and follow a contingency plan to provide for the humane handling, treatment, transportation, housing, and care of their animals in the event of an emergency or disaster. Make sure your contingency planning addresses the basics by completing this optional form.

The process of contingency *planning* is more important than an actual plan, especially if the plan is never revisited. Review your plan once a year, at minimum. Practice your plan through drills with employees. Use the reviews as an opportunity to improve your plan (e.g., add new triggers you had not thought of before, update contact information for all employees, add backup sources for feed, assess your training). Make sure your contingency plans, as well as all annual review documentation and training records are available to USDA upon request.

For more tips on planning, visit

https://www.aphis.usda.gov/aphis/ourfocus/emergencyresponse/sa\_animal\_welfare

I have read and completed this Contingency Planning Program and understand my responsibilities.

Licensee /	Registrant	Date

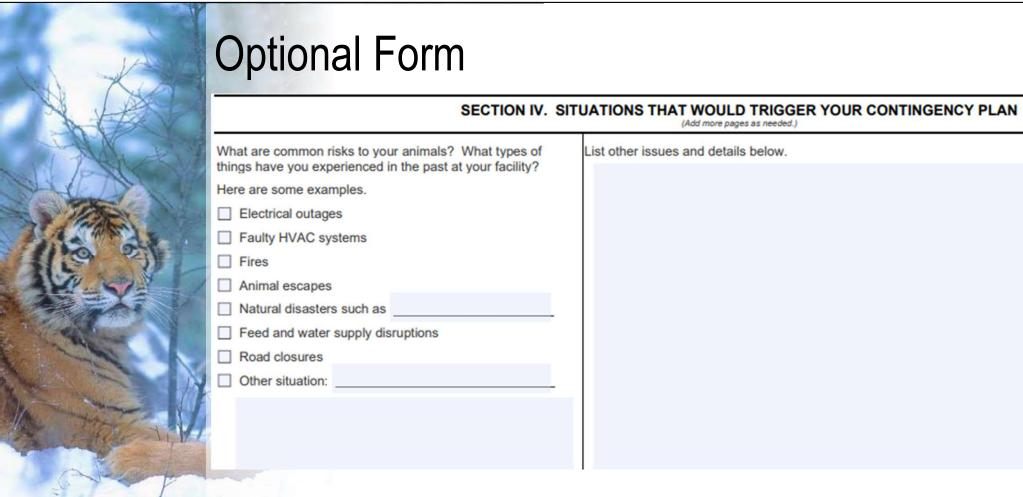
IN THIS SPACE LIST THE DATES AND INITIAL WHEN YOU REVIEWED AND CONDUCTED DRILLS ON THIS PLAN. ADD MORE PAGES AS NEEDED.

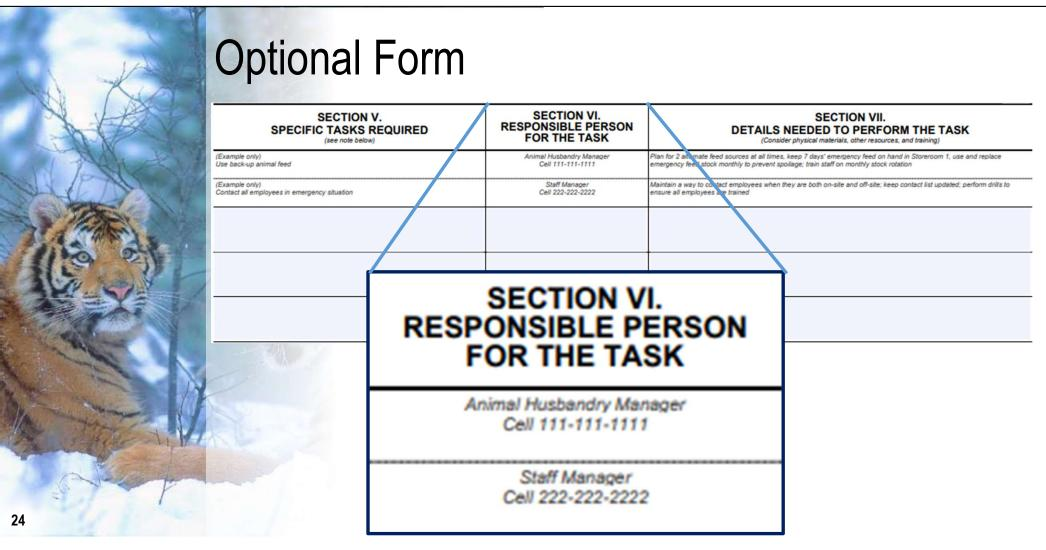


## **Optional Form**

SECTION III. IMPORTANT CONTACT INFORMATION		
ATTENDING VETERINARIAN	10. POWER COMPANY	
2. SDA INSPECTOR	11. GAS COMPANY	
3. EMERGENCY MANAGEMENT AGENCY	12. WATER COMPANY	
4. ANIMAL POISON CONTROL CENTER	13.	
5. ANIMAL EVACUATION SITE	14.	
6. FIRE DEPARTMENT	15.	
7. POLICE DEPARTMENT	16.	
8. HOSPITAL	17.	
9. POISON CONTROL CENTER	18.	













https://www.thenasaaep.com/

https://zahp.org/

https://avma.org/

https://www.nacanet.org/disaster-portal/

https://thenarsc.org/

https://www.ready.gov/

https://www.ready.gov/business

https://www.ncbi.nlm.nih.gov/books/NBK464307



https://www.aphis.usda.gov/aphis/ourfocus/animalwelfare/new-contingency-planning-rule/aphis-2020-0101



https://www.aphis.usda.gov/aphis/ ourfocus/animalwelfare/ sa\_publications/ct\_publications\_and\_ guidance\_documents



Animal and Plant Health Inspection Service
U.S. DEPARTMENT OF AGRICULTURE

#### **Animal Care Tech Note**

Quick Reference: Contingency Plans for Emergencies

As a dealer, exhibitor, research facility, intermediate handler, animal transporter, or other entity regulated under the Animal Welfare Act, you are required to make a contingency plan. This plan describes what you will do to safeguard your animals during emergencies or disasters. As you develop





Animal and Plant Health Inspection Service
U.S. DEPARTMENT OF AGRICULTURE

#### **Animal Care Tech Note**

#### Development Guide: Contingency Plans for

As a dealer, exhibitor, research facility, intermediate handler, animal transporter, or other entity regulated under the Animal Welfare Act, you are required to make a contingency plan. This plan describes what you will do to safeguard your animals during emergencies or disasters. Use this tech note to help guide the development of your contingency plan.

#### Contingency Plan Basics

 There is no one-size-fits-all contingency plan. You'll need to create a plan that addresses your facility's unique needs in different emergencies.

> r contingency plan should cover all animals in your n facility and all holding facilities, including alternate tions you may use during an evacuation.

> licensee or registrant who transports animals orks as an intermediate handler must also develop intingency plan for emergencies that can occur ing the transport process or while temporarily ling animals.

r employees should be aware of your facility's ingency plan and trained to carry out their gnated roles and responsibilities.

must review your plan and document any updates ast annually. If you experience personnel changes ther changes, you should review your plan more in to keep it up to date.

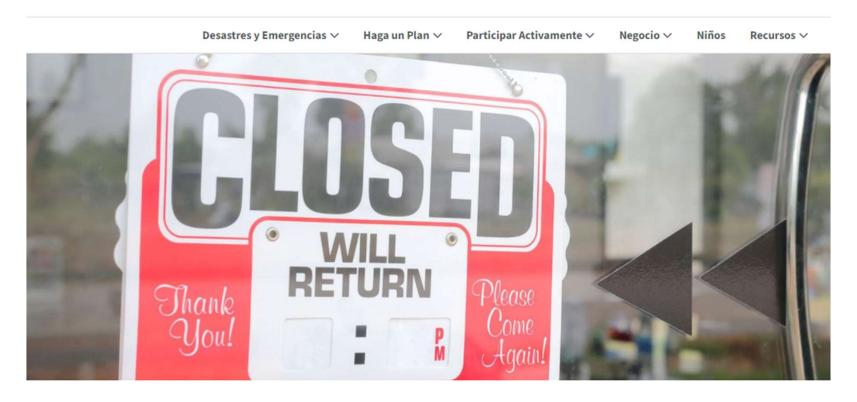


Carefully consider and do that could affect your area emergencies include:

- Wildfires, earthquake avalanches
- Hurricanes, tornadoe or extreme heat and
- Power outages; faulty conditioning systems or building fires
- Water or feed supply
- Road closures that in animal transport, or h
  - Human or animal dise

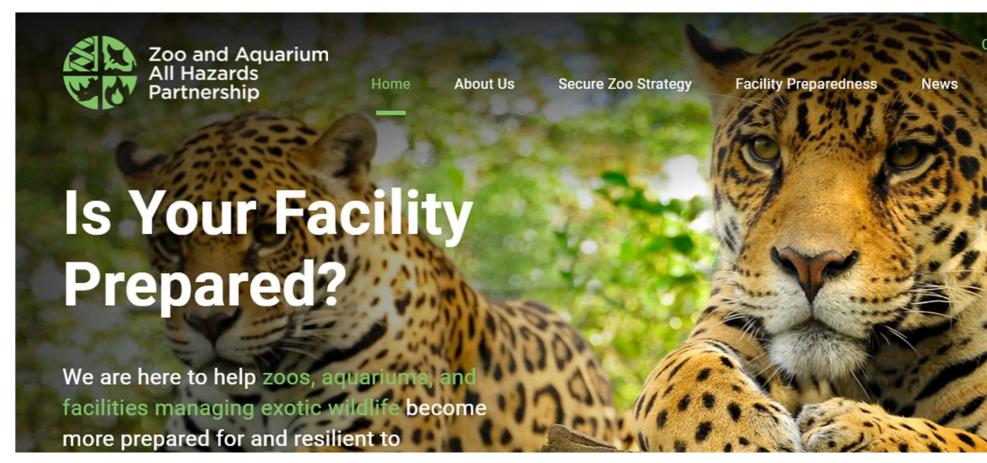


## https://www.ready.gov/business





## Resources <a href="https://zahp.org/">https://zahp.org/</a>






Highly Pathogenic Avian Influenza

Report Sick Birds: 866-536-7593 www.aphis.usda.gov/animalhealth/defendtheflock





# Animal Care animalcare@usda.gov

Dawn Barksdale, DVM Randall Wagner